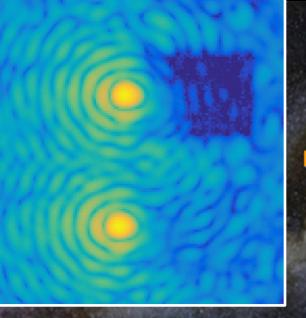


## Ames Research Center

NASA Ames Exoplanet Technologies Group



#### Multi-Star Wavefront Control: A Method for Exoplanet Imaging in Multi-Star Systems

Ruslan Belikov, Eduardo Bendek, Dan Sirbu, Eugene Pluzhnik, Elias Holte (NASA Ames Research Center) Sandrine Thomas (LSST) Olivier Guyon (University of Arizona)

Supported by NASA SMD's APRA program and ARC CIF+IRAD (4/2015 – 3/2017, work successfully completed) Continued development recently funded by HQ directed work package based on SAT / TDEM proposal


αCenA

αCenB

ExEP Technology Web Colloquium, October 24, 2017



### Exoplanets Technologies group at NASA ARC



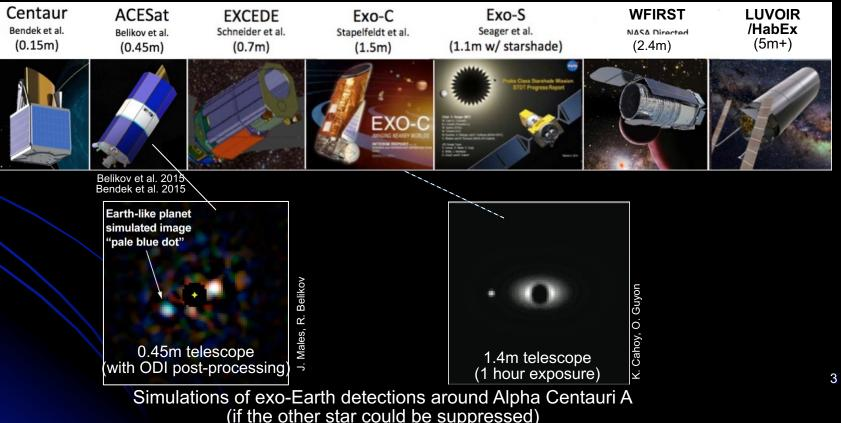
Part-time members (not pictured): Pete Zell, Fred Witteborn, Jack Lissauer, Steve Bryson, Chris Henze



## Importance of Multi-Star Systems

- Most non-Mdwarf stars are in multi-star systems. For example, within 4pc:
  - 5 Multiples: aCen, Sirius, Procyon, 61 Cyg, e Ind
  - 2 Single: e Eri, t Cet
- Alpha Centauri is an unusually favorable outlier

#### Missions that can benefit from multi-star suppression



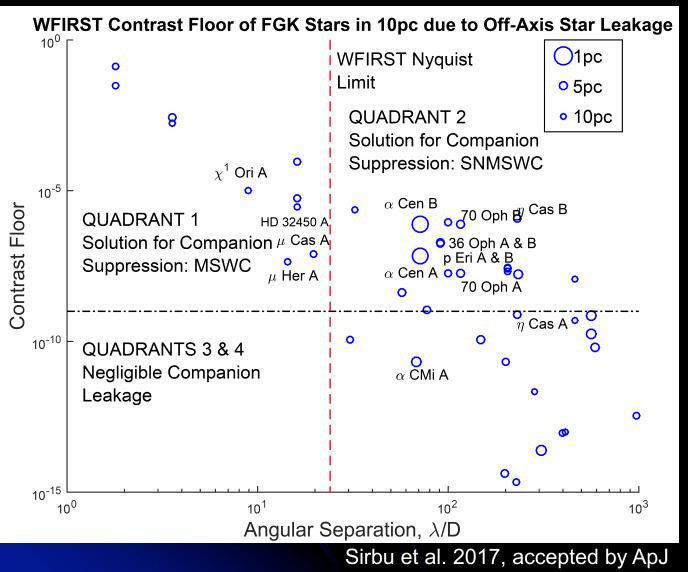


## **Nearby FGK Targets for WFIRST**

1	common_name	sptype	Vmag	d (pc)	М	Sol. Lum.	BB Temp	IHZ (AU)	) IHZ (as)	IHZ (ld)	OHZ (AU)	OHZ (as)	OHZ (Id)
2	* alf Cen A	G2V	0.01	1.32	4.40	1.45	5568	1.13	0.86	15.31	2.08	1.57	28.13
3	* alf Cen B	K1V	1.33	1.25	5.84	0.39	5051	0.60	0.48	8.58	1.12	0.90	16.04
4	* eps Eri	K2Vk:	3.73	3.22	6.19	0.28	5051	0.51	0.16	2.84	0.95	0.30	5.31
5	* 61 Cyg A	K5Ve	5.21	3.49	7.50	0.08	4348	0.29	0.08	1.48	0.56	0.16	2.85
6	* 61 Cyg B	K7Ve	6.05	3.49	8.34	0.04	4348	0.29	0.08	1.48	0.56	0.16	2.85
7	* alf Cmi A	F5IV-V+	0.37	3.51	2.64	7.29	6776	2.37	0.67	12.06	4.25	1.21	21.64
8	* eps Ind	K5V	4.69	3.62	6.90	0.15	4603	0.38	0.10	1.86	0.72	0.20	3.55
9	* tau Cet	G8.5V	3.5	3.65	5.69	0.44	5534	0.63	0.17	3.08	1.15	0.32	5.66
10	HD 88230	K8V	6.61	4.87	8.17	0.04	4069	0.21	0.04	0.78	0.42	0.09	1.53
11	* omi02 Eri	K0.5V	4.43	4.98	5.94	0.35	5221	0.57	0.11	2.04	1.06	0.21	3.79
12	* 70 Oph A	KO-V	4.123	5.09	5.59	0.48	5143	0.67	0.13	2.36	1.25	0.25	4.40
13	* 70 Oph B	K4V	<u>6.17</u>	5.09	7.64	0.07	4350	0.23	0.05	0.82	0.44	0.09	1.55
14	* 36 Oph A	K2V	5.12	5.46	6.43	0.22	5134	0.46	0.08	1.52	0.86	0.16	2.83
15	* 36 Oph B	K1V	5.08	5.98	6.19	0.28	5134	0.51	0.08	1.52	0.95	0.16	2.83
16	* sig Dra	G9V	4.68	5.75	5.88	0.37	5342	0.58	0.10	1.81	1.07	0.19	3.34
17	HD 131977	K4V	5.72	5.84	6.89	0.15	4493	0.38	0.06	1.16	0.73	0.12	2.23
18	* eta Cas A	GOV	3.52	5.95	4.65	1.15	6047	0.98	0.28	5.03	1.78	0.51	9.12
19	* eta Cas B	K7Ve	7.51	5.95	8.64	0.03	3967	0.17	0.03	0.52	0.34	0.06	i 1.02
20	V* V2215 Oph	K5V	6.34	5.97	7.46	0.09	4389	0.29	0.05	0.88	0.56	0.09	1.69
21	HD 191408 A	K2.5V	5.32	6.02	6.42	0.22	5076	0.41	0.07	1.23	0.74	0.12	2.20

Nearest 20 Stars: 13 Multi-Stars 4/7 Multi-Star Hab. Zones w/in WFIRST FOV Legend: **BOLD – Binaries** Color – Hab.Zone w/in WFIRST FOV **Green** – Single-Star WFC Solution **Red** – Multi-Star WFC Solution

# Multi-Star Direct Imaging Science with WFIRST

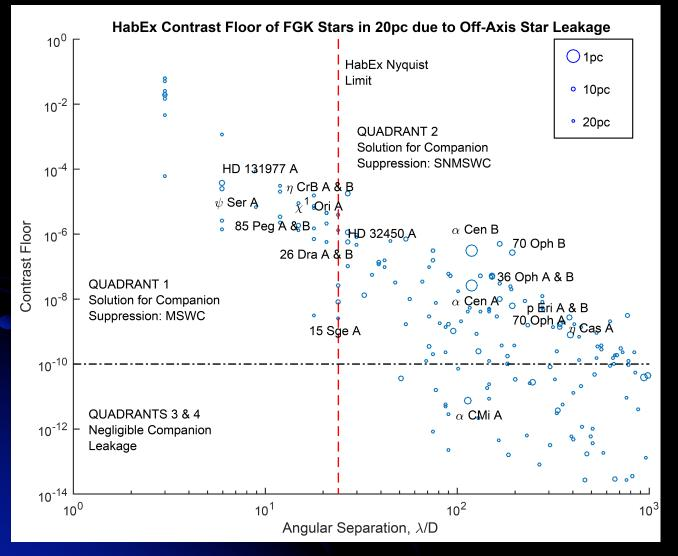


Multi-Star Science Statistics: 70 FGK stars within 10pc 43 multi-stars (dynamical) 28 stars limited at > 1e-9 8 stars with sep. < N/2 λ/D

WFIRST assumptions:
D = 2.4m
λ = 650nm
λ/20 RMS with f<sup>-3</sup> power
spectrum
48x48 DM
Note: Contrast floor for an on-axis
coronagraph/starshade due to
unsuppressed off-axis companion
star



## Multi-Star Targets with HabEx




#### Multi-Star Science Statistics:

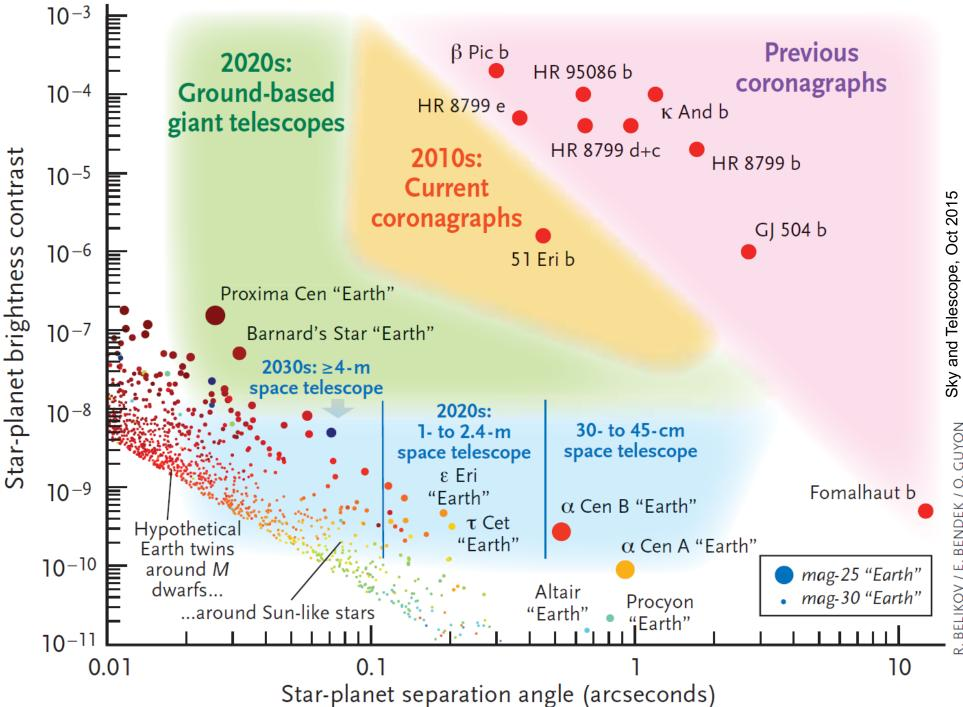
- 517 FGK stars within 20pc
- 259 multi-stars (optical or dynamical)
- 193 stars limited at > 1e-10
  - 40 stars with sep. < N/2  $\lambda$ /D

#### HabEx assumptions:

- D = 4m
- $\lambda = 650$ nm
- λ/20 RMS with f<sup>-3</sup> power spectrum
   48x48 DM

Note: Contrast floor for an on-axis coronagraph/starshade due to unsuppressed off-axis companion star





GUYON Ö BENDEK ய் R. BELIKOV /




## Alpha Centauri: not your typical target



Simulations of an Earth twin detection for a ~1.5 class telescope (similar to Exo-C, Exo-S)

 $\alpha$  Cen (A)  $\tau$  Cet (~ best of everything else)



1.5m aperture, 1 hour exposure

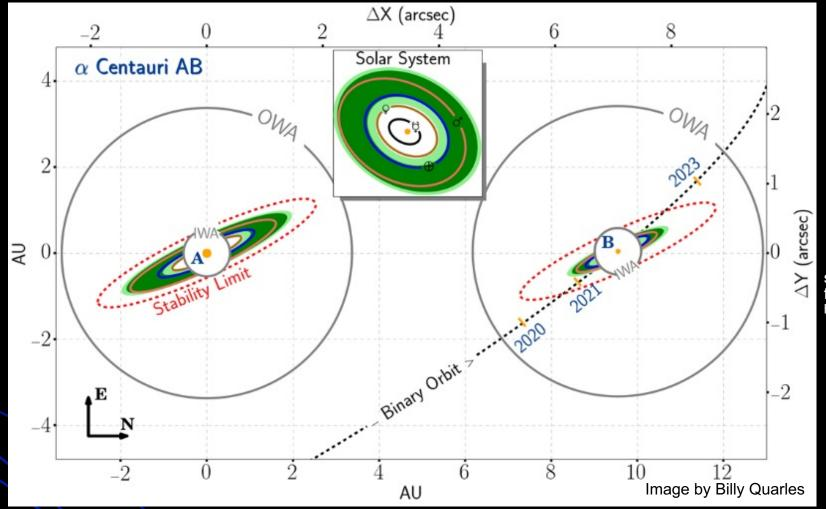
1.5m aperture, 1 hour exposure

If Alpha Centauri was not a binary, it would probably be the best target for any direct imaging mission, by a large margin

#### α Cen System Overview A SA B's apparent trajectory Ν 2000 2005 2010 Proxima axis units: arcsec arcsec = 1.3385 AU $\alpha$ Centauri B Sun $\alpha$ Centauri A 2015 2000 2005 2010 2015 B's real trajectory



## Habitable Zones of aCen AB



see Quarles and Lissauer 2016 for aCen stability https://arxiv.org/abs/1604.04917


- Both HZs are fully accessible with a 0.4" (0.5AU) inner working angle (IWA)
- Orbits are stable out to ~ 2.5 AU (Holman & Wiegert 1999, Quarles and Lissauer 2016)




### ACESat: Alpha Centauri Exoplanet Satellite

**Mission Time** 

Life and Orbit



aCenB



Instrument/ Telescope	Unobstructed 45cm, Full Silicon Carbide
Coronagraph architecture	Baseline: PIAA Embedded on Secondary and tertiary telescope mirror.
Coronagraph performance	1x10 <sup>-8</sup> raw 6x10 <sup>-11</sup> <sup>@</sup> 0.4" (with ODI) 2x10 <sup>-11</sup> <sup>@</sup> 0.7" (with ODI)
Wavelength	400 to 700 nm, 5 bands @ 10% each.

SMEX-Class, launch 2020,

2-Years, Earth trailing

#### proposed to SMEX, 2014

Belikov, R. (PI),	Quarles, B.
Bendek, E. (DPI)	Quintana, E.
Batalha, N.	Robinson, T.
Kuchner, M.	Schneider, G.
Lissauer, J.	Traub, W.
Males, J.	Turnbull, M.
Marley, M.	Chakrabarti, S.

Guyon, O. Kasdin, J. Lozi, J. McElwain, M. Pluzhnik, E. Thomas, S. Vanderbei, B. et al.

ACESat: Alpha Centauri Exoplanet Satellite Exploring the nearest star system for habitable worlds

> A mission capable of directly imaging an Earth-like planet in the nearest star system

 Signature goes here
 Signature goes here

 Dr. S. Pete Worden
 Dr. Ruslan Belikov

 Director
 Principal Investigator

 VASA Ames Research Center
 NASA Ames Research Center

2014 Astrophysics SMEX, Solicitation #NNH14ZDA013O

LOCKHEED MARTIN


SPACE SYSTEMS NORTHROP GRUMMAN

LORAL



## **Project Blue**







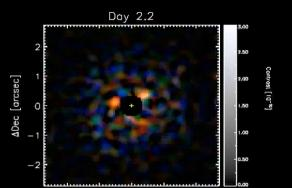






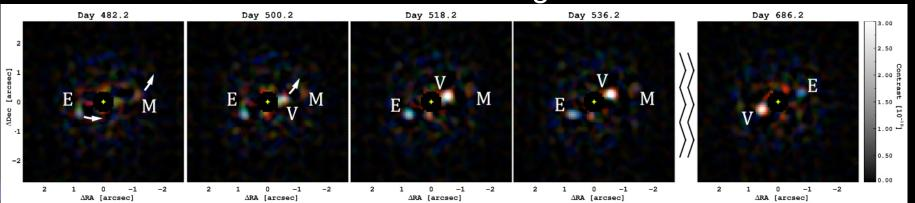


## **ACESat data simulation**




- Simulation parameters (ACESat mission)
  - D = 45cm
  - PIAA coronagraph
  - 1e-8 starting contrast (assumed after MSWC)
  - 0.5mas (1σ rms) random tip/tilt jitter
  - 5 color filters
  - 2-year mission
  - Photon noise included (dominates over read)


After filtering:



#### After shift-and-add







Note: "pMars" is larger but farther away than Solar Mars

SCEN	IARIO	WC SOI	LUTIONS	*Assuming DM = NxN actuators		
On-axis blocker Off-axis blocker		Star Separation at < N/2 λ/D*	Star Separation at > N/2 λ/D*	Notes		
Coronagraph	None (WC only)	MSWC-0	MSWC-s	<b>Existing coronagraphic mission concepts are</b> <b>already capable</b> of MSWC-0 with no hardware modifications. MSWC-s requires quilting on the DM or a mild grating in the pupil plane.		
Coronagraph	2 <sup>nd</sup> Coronagraph	MSWC-0	MSWC-s	The second (off-axis) coronagraph would require an additional mask. It can be helpful if diffraction rings from the off-axis star are significant. MSWC is still required if wavefront error is significant.		
Coronagraph	Starshade	SSWC (i.e. standard WC)	SSWC (i.e. standard WC)	Adding a starshade effectively reduces binaries to single-star suppression problem, at a cost of adding a starshade		
Starshade	None (WC only)	SSWC (i.e. standard WC)	SNWC	Adding a deformable mirror (without a coronagraph) to a starshade mission theoretically enables double-star suppression		
Starshade	Coronagraph	SSWC (i.e. standard WC)	SNWC	The off-axis coronagraph is not necessary for a well-baffled telescope, but may relax the stroke requirement on the DM for close stars		
Starshade	2nd Starshade	No WC required	No WC required	Adding a starshade for the off-axis star effectively reduces binaries to single-star suppression problem, but at a cost of adding a second starshade		

### SCENARIO WC SOLUTIONS

\*Assuming DM = NxN actuators

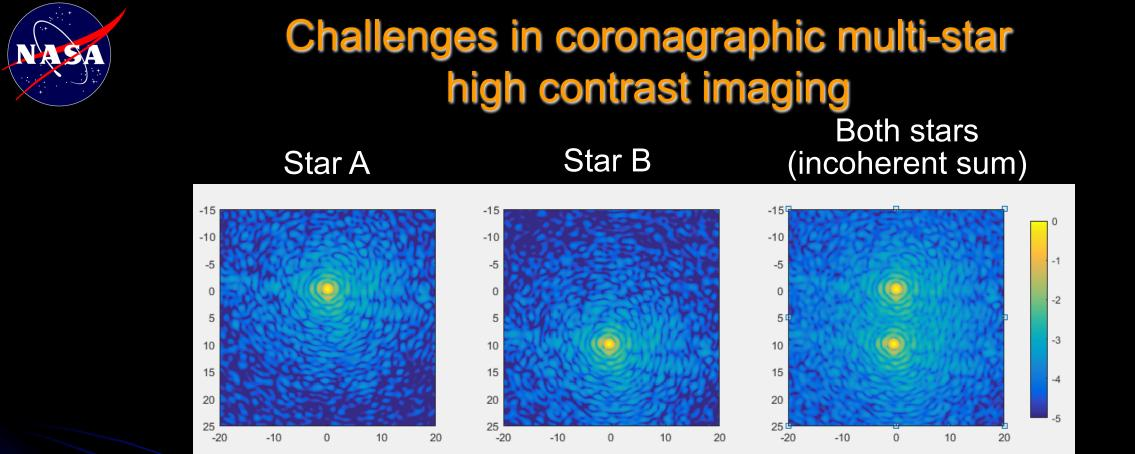
On-axis blocker	Off-axis blocker	Star Separation at < N/2 λ/D*	Star Separation at > N/2 λ/D*	Notes
Coronagraph	None (WC only)	MSWC-0	MSWC-s	<b>Existing coronagraphic mission concepts are</b> <b>already capable</b> of MSWC-0 with no hardware modifications. MSWC-s requires quilting on the DM or a mild grating in the pupil plane.
Coronagraph 2 <sup>nd</sup> Coronagraph		MSWC-0	MSWC-s	The second (off-axis) coronagraph would require an additional mask. It can be helpful if diffraction rings from the off-axis star are significant. MSWC is still required if wavefront error is significant.
Coronagraph	Starshade	SSWC (i.e. standard WC)	SSWC (i.e. standard WC)	Adding a starshade effectively reduces binaries to single-star suppression problem, at a cost of adding a starshade
Starshade	None (WC only)	SSWC (i.e. standard WC)	SNWC	Adding a deformable mirror (without a coronagraph) to a starshade mission theoretically enables double-star suppression
Starshade	Coronagraph	SSWC (i.e. standard WC)	SNWC	The off-axis coronagraph is not necessary for a well-baffled telescope, but may relax the stroke requirement on the DM for close stars
Starshade	2nd Starshade	No WC required	No WC required	Adding a starshade for the off-axis star effectively reduces binaries to single-star suppression problem, but at a cost of adding a second starshade

#### SCENARIO

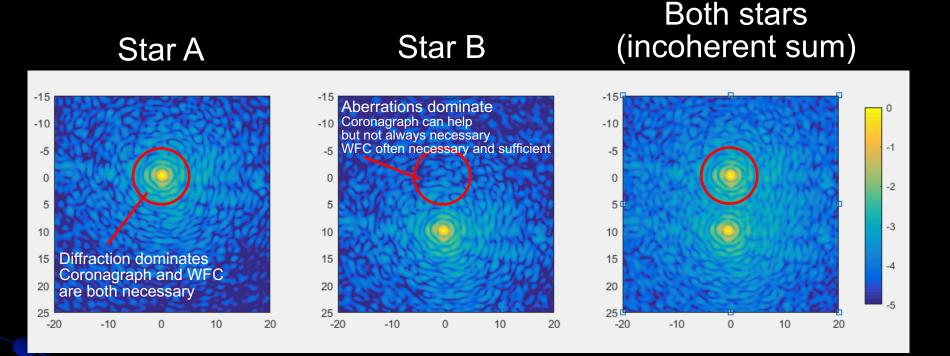
#### WC SOLUTIONS

\*Assuming DM = NxN actuators

On-axis blocker	Off-axis blocker	Star Separation at < N/2 λ/D*	Star Separation at > N/2 λ/D*	Notes
Coronagraph	None (WC only)	MSWC-0	MSWC-s	<b>Existing coronagraphic mission concepts are</b> <b>already capable</b> of MSWC-0 with no hardware modifications. MSWC-s requires quilting on the DM or a mild grating in the pupil plane
Coronagraph 2 <sup>nd</sup> Coronagraph		MSWC-0	MSWC-s	The second (off-axis) coronagraph would require an additional mask. It can be helpful if diffraction rings from the off-axis star are significant. MSWC is still required if wavefront error is significant.
Coronagraph	Starshade	SSWC (i.e. standard WC)	SSWC (i.e. standard WC)	Adding a starshade effectively reduces binaries to single-star suppression problem, at a cost of adding a starshade
Starshade	None (WC only)	SSWC (i.e. standard WC)	SNWC	Adding a deformable mirror (without a coronagraph) to a starshade mission theoretically enables double-star suppression
Starshade	Coronagraph	SSWC (i.e. standard WC)	SNWC	The off-axis coronagraph is not necessary for a well-baffled telescope, but may relax the stroke requirement on the DM for close stars
Starshade	2nd Starshade	No WC required	No WC required	Adding a starshade for the off-axis star effectively reduces binaries to single-star suppression problem, but at a cost of adding a second starshade



## Challenges in coronagraphic multi-star high contrast imaging



- Second coronagraph helps, but if aberrations from the second star are significant, active suppression (wavefront control)
  of both stars is required
  - Speckles from the two stars are mutually incoherent and must be suppressed independently
- Wavefront control of second star may be sufficient to suppress it
  - DM effectively acts as a phase mask coronagraph on the second star, in addition to active speckle correction.
  - All direct imaging missions being designed right now are potentially capable of multi-star high contrast imaging
  - Multi-star coronagraph can still help of course and under some conditions may be sufficient (AJ Riggs)
    - Especially to help with blooming / pixel cross-talk due to 2<sup>nd</sup> star



### **Option 1: Simple Starshade**

- Low contrast: Only ~10<sup>-4</sup> needed
- Small: 5m-10m diameter fine.
- > Inexpensive

#### ~2.5 hours for SNR=5 at 10<sup>-10</sup> contrast for $\alpha$ Cen A & B

#### **Option 2: Extra Mask inside WFIRST CGI** Occult off-axis star upstream of SPC <=1 x 10-9 $\log_{10}(I_r$ -2 from on-axis star $log_{10}(Contrast$ -6 5-10 x 10-9 from $\log_{10}(I_{nc})$ -8 off-axis star

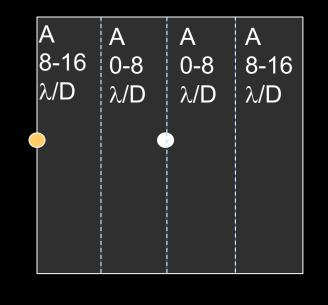
<=1 day to get SNR=5 at  $10^{-10}$  contrast for  $\alpha$  Cen A



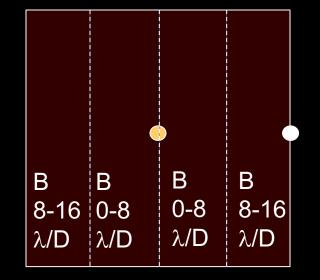
 $\bigcirc$ 

20



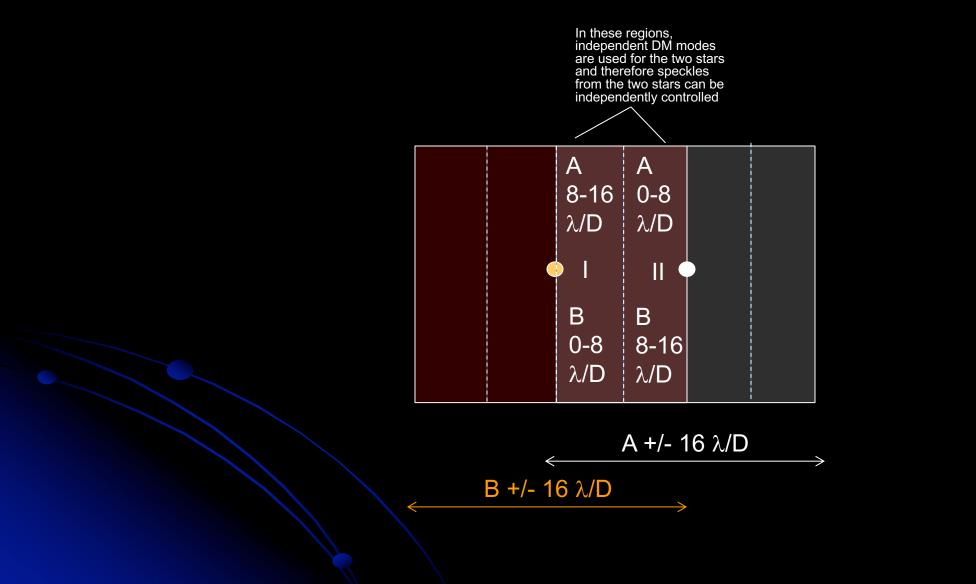






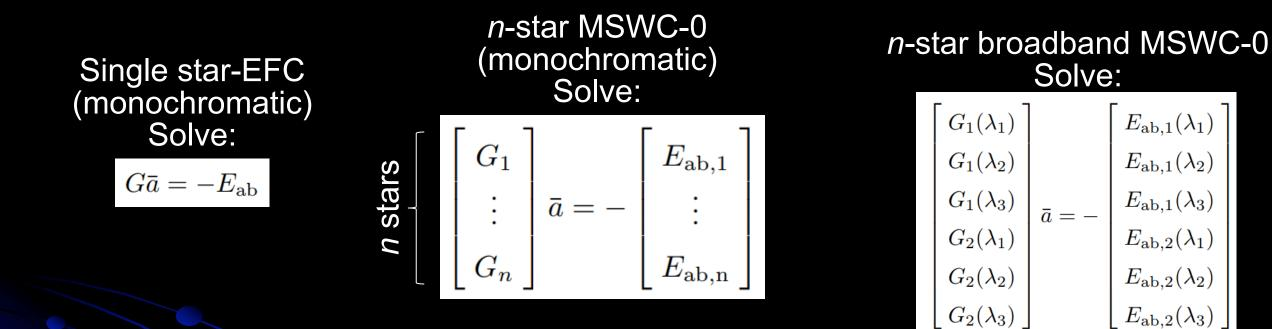
B +/- 16 λ/D





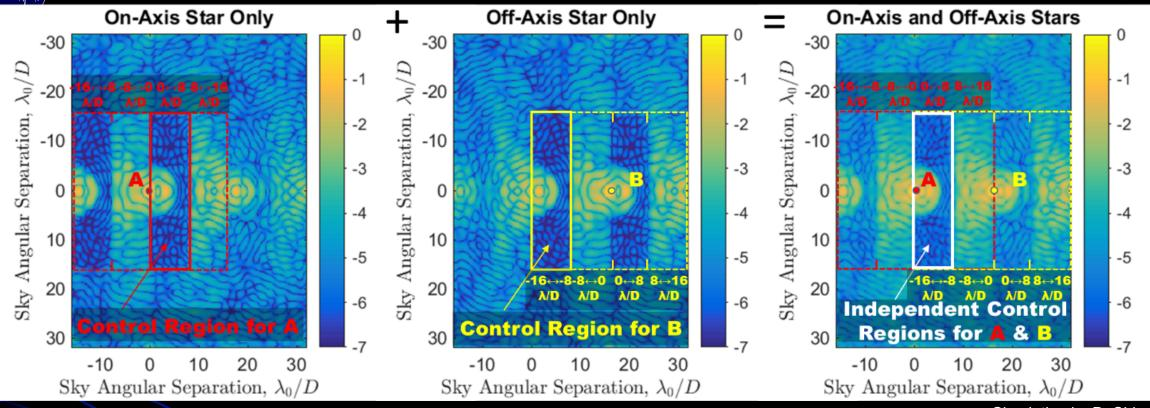


## **MSWC-0 generalization of EFC**




E: array of electric field values at CCD pixels (flattened into a vector) a: DM actuator coefficients G: Matrix representing the instrument, relating DM actuator coefficients to EFs

## Multi-Star Wavefront Control: main principle




Simulation by D. Sirbu

- Main idea: use different DM modes for star A and star B
  - Note: complete separation is impossible due to second-order effects, but these effects can be ignored in closed loop
- Requires a "non-redundant" dark zone, i.e. a zone where DM modes used for A star do not overlap with those used for B
- Corollaries:
  - 2-star problem is reduced to 2 simultaneous 1-star problems. Can be solved by
    - "stacking" the G-matrixes for A and B, and using standard EFC
    - interlacing A and B iterations with standard EFC or speckle nulling
  - Area of dark zone is ½ of the single star case
- Everything generalizes to N stars, but dark zone shrinks by a factor of 1/N



## Ames Coronagraph Experiment (ACE) Laboratory

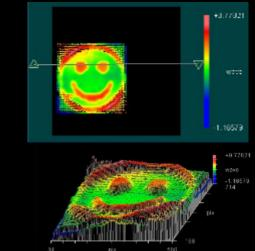
Team

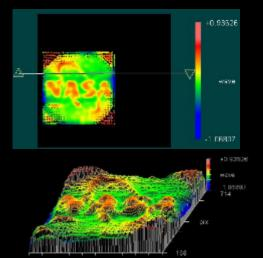


Two thermally stabilized testbeds



#### BMC DM: 32 x 32 actuators



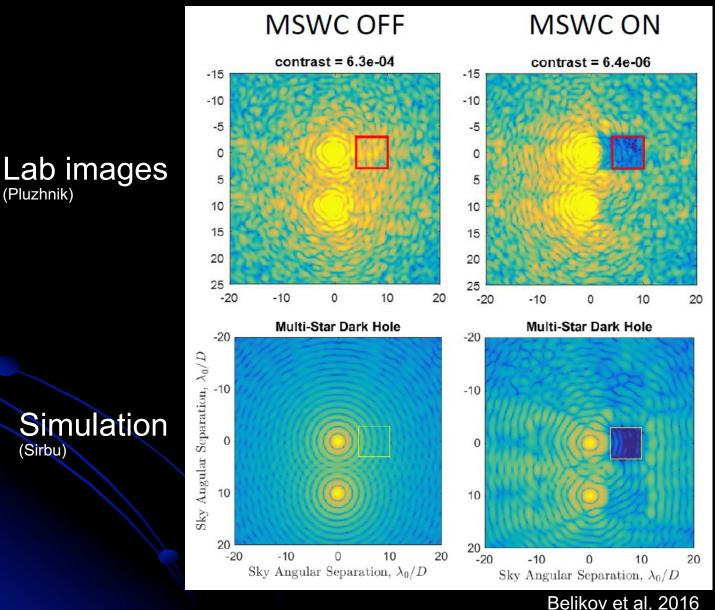


(see Bendek et al. 2016 for a new compact DM driver)



## Lab tests of MSWC-0

(for now, without coronagraph)

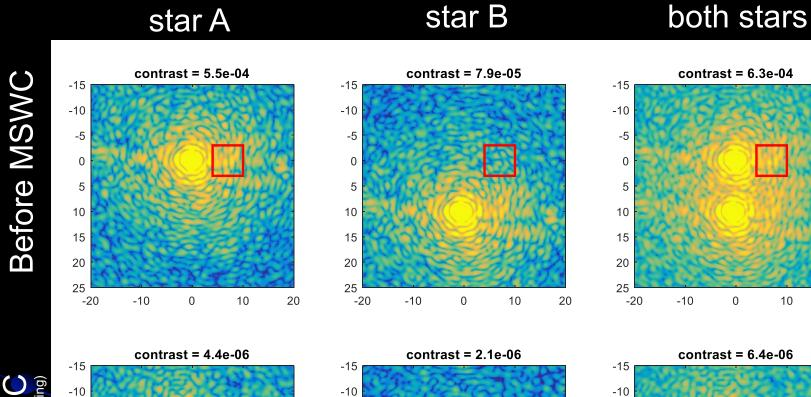


655nm light No coronagraph (for simplicity) 10  $\lambda$ /D star separation Equal brightness

Simulation (Sirbu)

(Pluzhnik)

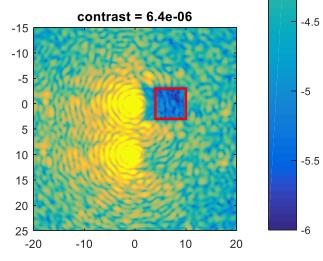




-5

-20

-10



WFC run by Eugene Pluzhnik

-2.5

-3

-3.5

-4

# setting) After MSW (all images: same DM setti

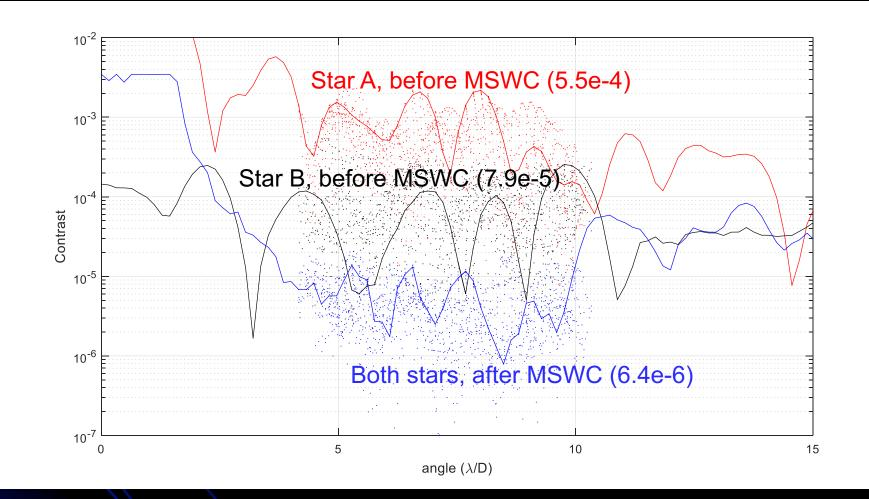
-5

-20

-10



## **Horizontal slices**

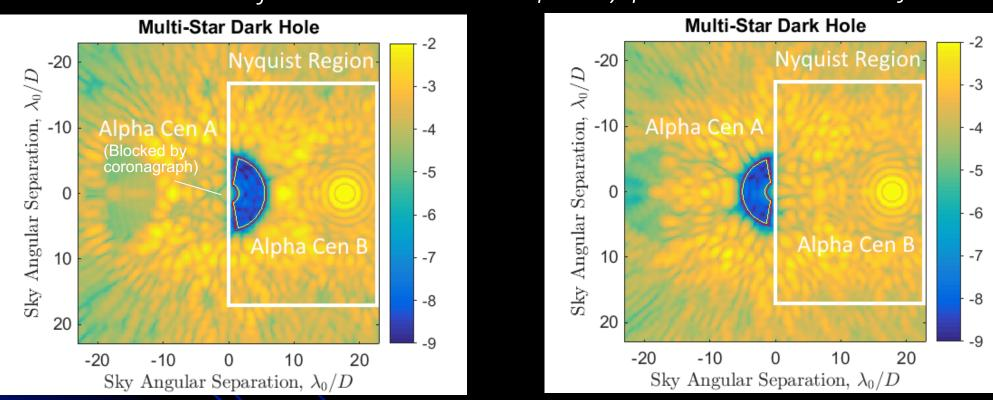




# Multi-Star Wavefront Control broadband simulations. 10% @ 650nm

#### Mean contrast: **8.3 x 10**-9 Multi-Star Wavefront Control

Mean contrast: **8.4 x 10**-<sup>8</sup> Super-Nyquist Multi-Star Wavefront Control



#### (Sirbu et al. 2017, submitted to ApJ)

10% @ 650nm

0.35m aperture

**PIAA** coronagraph

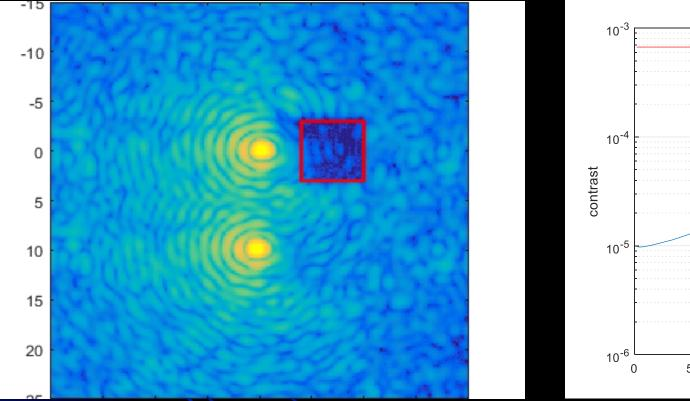
32 x 32 actuator DM

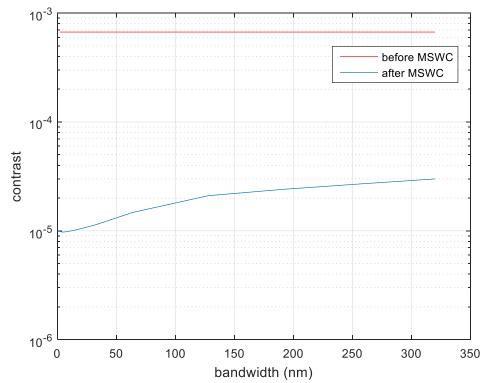
- Coronagraph for second star is neither sufficient nor necessary!
- MSWC works by using different independent DM spatial modes for each star
- No hardware change is required for MSWC should work for any mission with a DM (WFIRST, LUVOIR, HabEx)
  - SNMSWC needs a DM with a quilting (print-through) pattern or other grating



## Preliminary broadband test (MSWC-0)

#### Scanning from 0 to 50% band






SCEN	IARIO	WC SOI	UTIONS	*Assuming DM = NxN actuators	
On-axis blocker Off-axis blocker		Star Separation at < N/2 λ/D*	Star Separation at > N/2 λ/D*	Notes	
Coronagraph	None (WC only)	MSWC-0	MSWC-s	<b>Existing coronagraphic mission concepts are</b> <b>already capable</b> of MSWC-0 with no hardware modifications. MSWC-s requires quilting on the DM or a mild grating in the pupil plane	
Coronagraph	2 <sup>nd</sup> Coronagraph	MSWC-0	MSWC-s	The second (off-axis) coronagraph would require an additional mask. It can be helpful if diffraction rings from the off-axis star are significant. MSWC is still required if wavefront error is significant.	
Coronagraph	Starshade	SSWC (i.e. standard WC)	SSWC (i.e. standard WC)	Adding a starshade effectively reduces binaries to single-star suppression problem, at a cost of adding a starshade	
Starshade	None (WC only)	SSWC (i.e. standard WC)	SNWC	Adding a deformable mirror (without a coronagraph) to a starshade mission theoretically enables double-star suppression	
Starshade	Coronagraph	SSWC (i.e. standard WC)	SNWC	The off-axis coronagraph is not necessary for a well-baffled telescope, but may relax the stroke requirement on the DM for close stars	
Starshade	2nd Starshade	No WC required	No We required	Adding a starshade for the off-axis star effectively reduces binaries to single-star suppression problem, but at a cost of adding a second starshade	



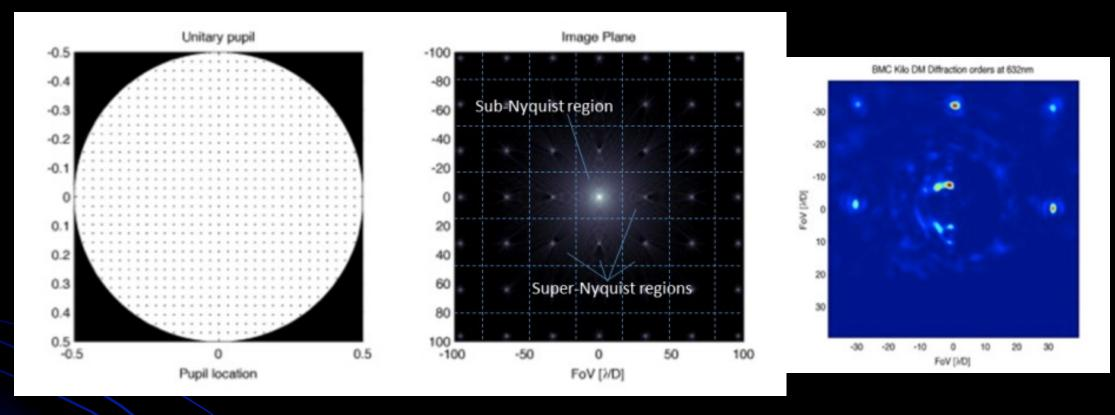
## DM "quilting": a feature, not a bug



Phase microscope image of a BMC deformable mirror surface

# NASA

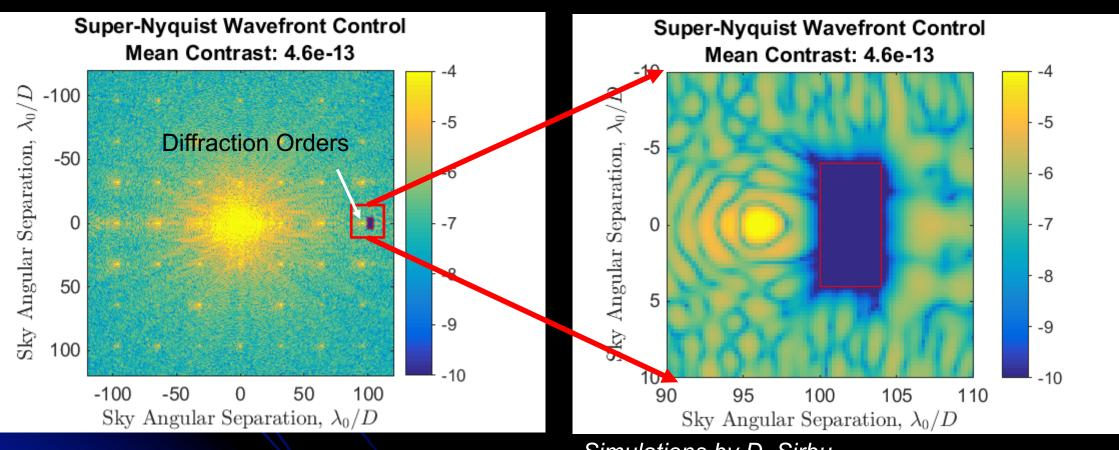
## Super-Nyquist WC principle



- Main idea: Diffraction orders or non-smooth influence functions enable the DM to modulate light beyond the Nyquist limit
  - Diffraction order effectively acts as a pseudo star, and almost any WF algorithm can be used to dig a dark hole (at a sub-Nyquist distance) around a diffraction order
  - Can also be understood in terms of aliasing
- If grating periodicity = DM actuator periodicity, then controllable diffraction order regions fully tile the entire focal plane (theoretically to infinity)



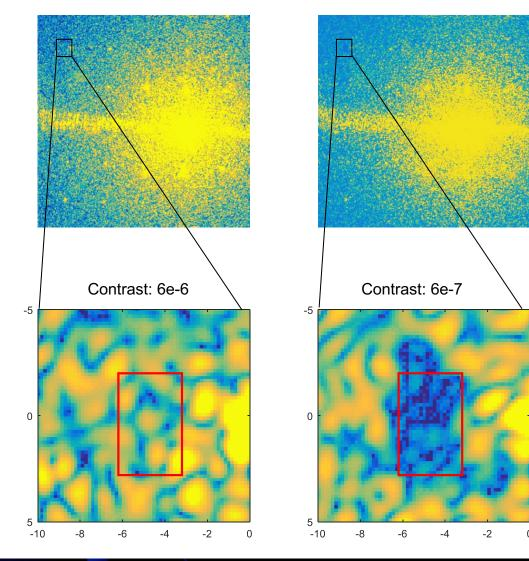
## Super-Nyquist Wavefront Control (single star, or multi-star w/starshade)



Simulations by D. Sirbu Also see Thomas et al. (2015), Belikov et al. (2016)



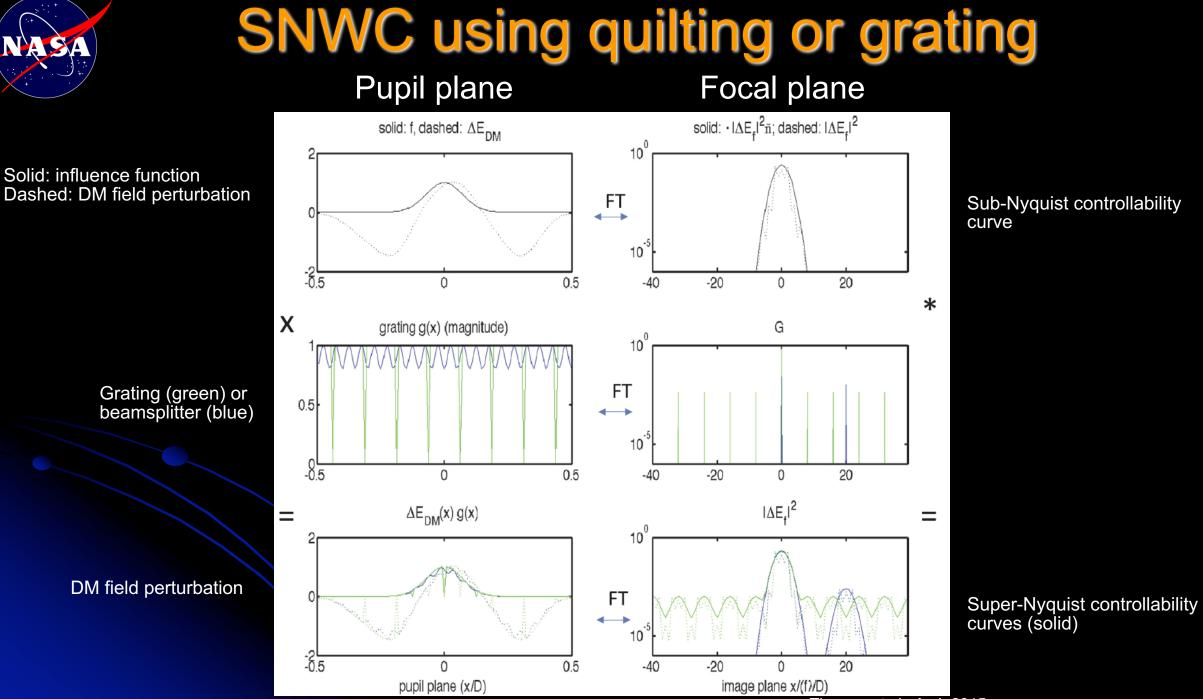
## Super Nyquist WC Lab demo at 100 λ/D (representative of aCen w / WFIRST-size telescope and starshade)



Details of this demonstration:

- In order to isolate pure WFC effects, coronagraph was not used
- For this initial demo, monochromatic light was used (655nm) rather than broadband
- DM: Boston Micromachines kilo (32x32)
- Performed at the Ames Coronagraph Experiment laboratory

Belikov et al. 2017, SNWC operated by Pluzhnik **Factor of 10** suppression demonstrated at 100  $\lambda$ /D

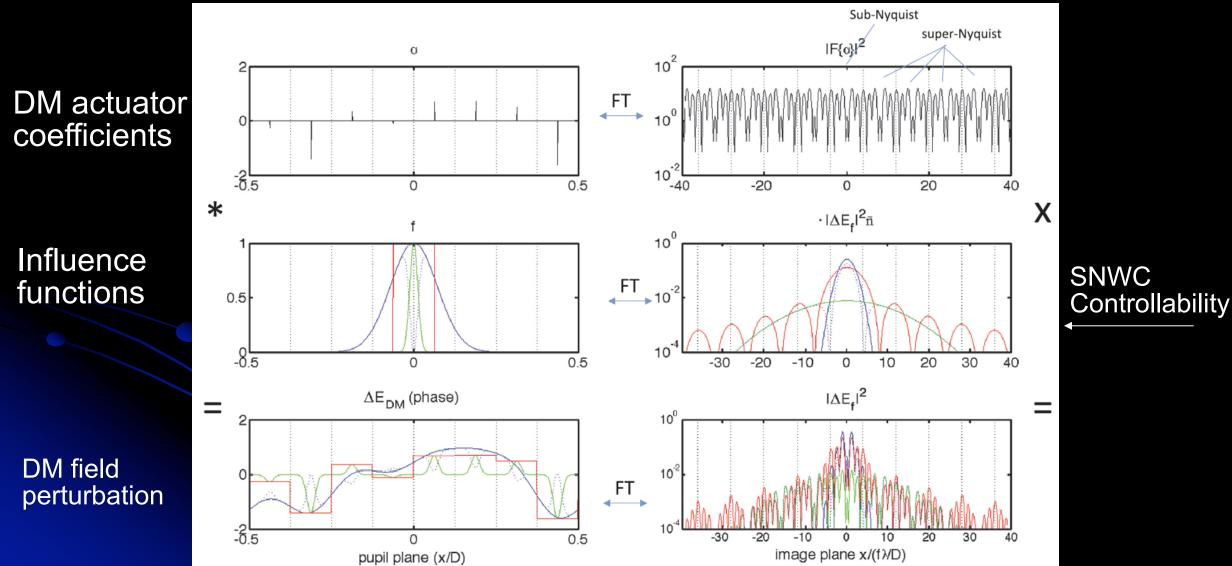


Thomas et al., ApJ, 2015

# **SNWC using special influence functions**

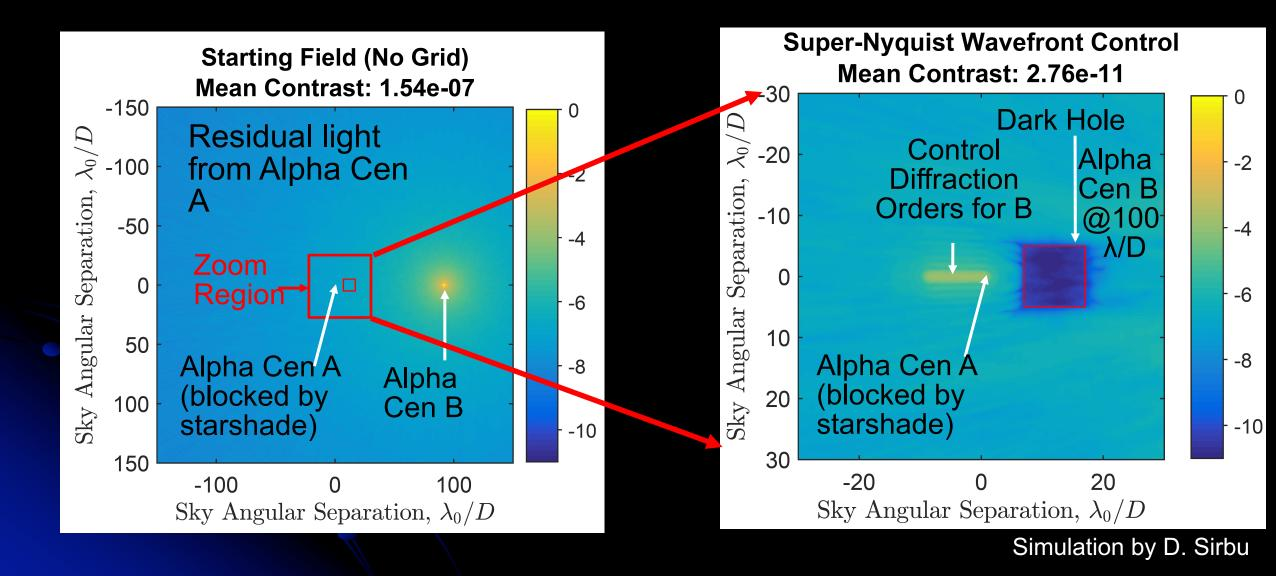
Pupil plane

Focal plane



Thomas et al., ApJ, 2015

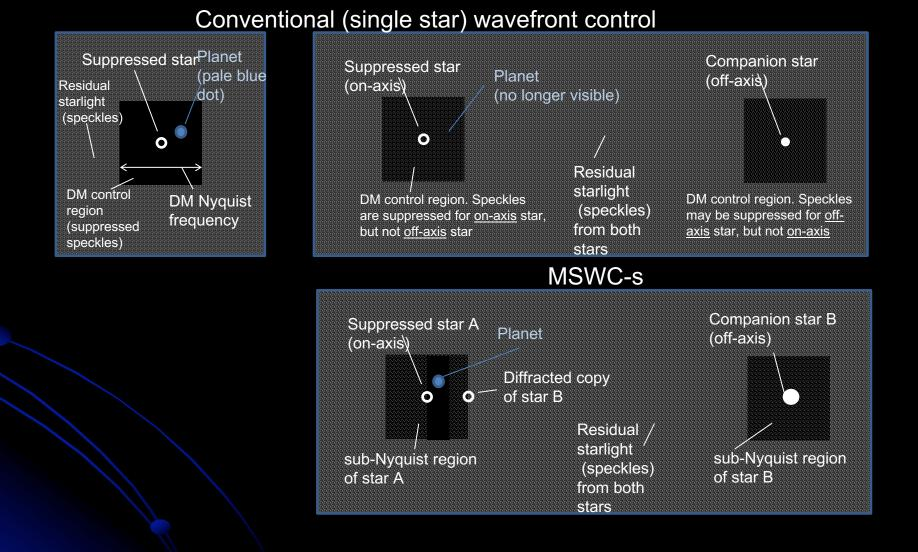
# 10% Broadband SNWC simulation @ 100 λ/D (similar to of aCen w/WFIRST)



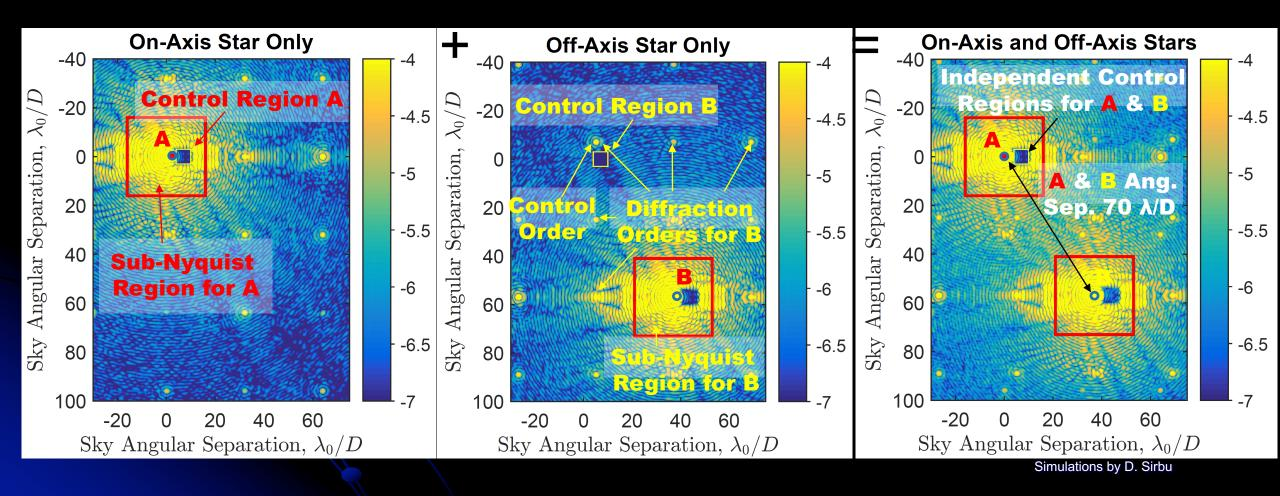
SCENARIO		WC SOLUTIONS		*Assuming DM = NxN actuators
On-axis blocker	Off-axis blocker	Star Separation at < N/2 λ/D*	Star Separation at > N/2 λ/D*	Notes
Coronagraph	None (WC only)	MSWC-0	MSWC-s	<b>Existing coronagraphic mission concepts are</b> <b>already capable</b> of MSWC-0 with no hardware modifications. MSWC-s requires quilting on the DM or a mild grating in the pupil plane
Coronagraph	2 <sup>nd</sup> Coronagraph	MSWC-0	MSWC-s	The second (off-axis) coronagraph would require an additional mask. It can be helpful if diffraction rings from the off-axis star are significant. MSWC is still required if wavefront error is significant.
Coronagraph	Starshade	SSWC (i.e. standard WC)	SSWC (i.e. standard WC)	Adding a starshade effectively reduces binaries to single-star suppression problem, at a cost of adding a starshade
Starshade	None (WC only)	SSWC (i.e. standard WC)	SNWC	Adding a deformable mirror (without a coronagraph) to a starshade mission theoretically enables double-star suppression
Starshade	Coronagraph	SSWC (i.e. standard WC)	SNWC	The off-axis coronagraph is not necessary for a well-baffled telescope, but may relax the stroke requirement on the DM for close stars
Starshade	2nd Starshade	No WC required	No WC required	Adding a starshade for the off-axis star effectively reduces binaries to single-star suppression problem, but at a cost of adding a second starshade

SSWC=Single Star Wavefront Control (WC), SNWC=Super-Nyquist WC, MSWC-0 = Multi-Star WC (0<sup>th</sup> order, or sub-Nyquist) MSWC-s = Multi-Star WC (super-Nyquist)

### MSWC with super-Nyquist separations (MSWC-s)

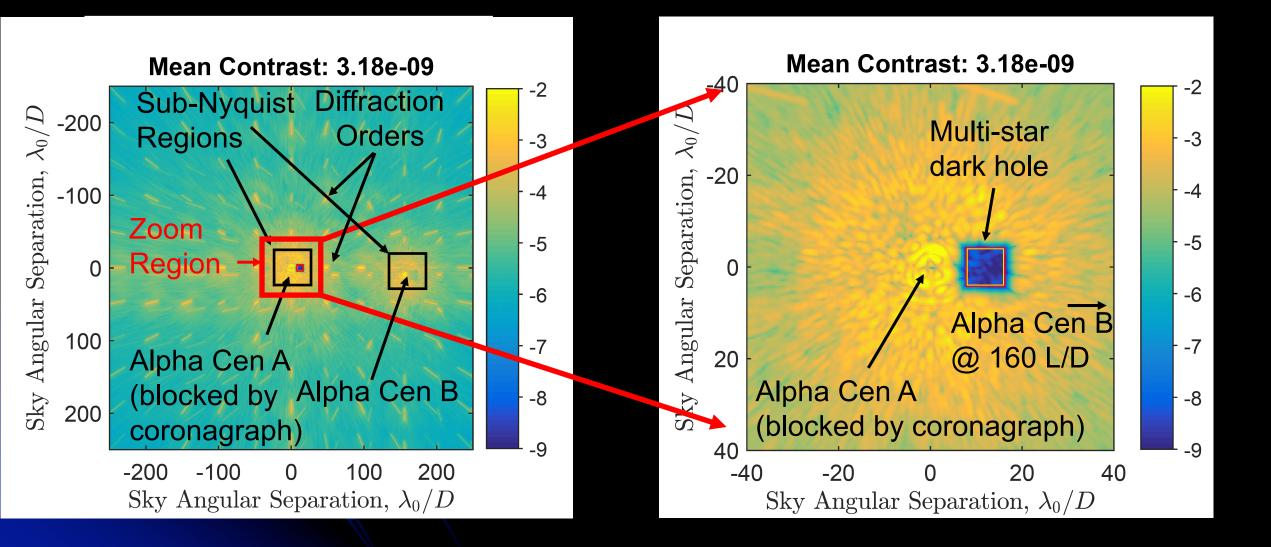


## MSWC with Super-Nyquist separations (MSWC-s) simultion

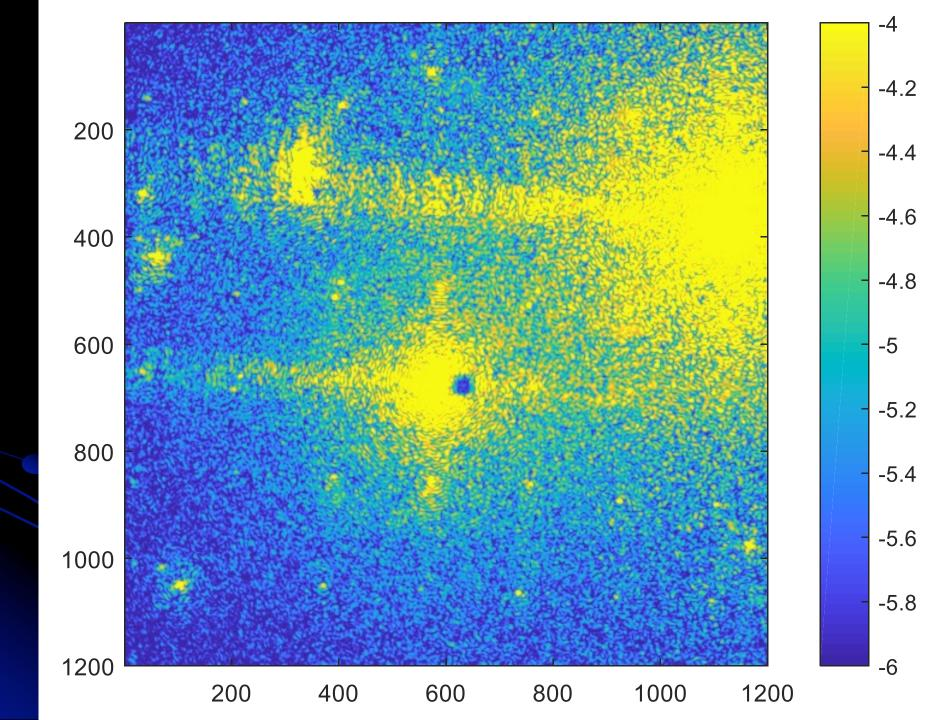




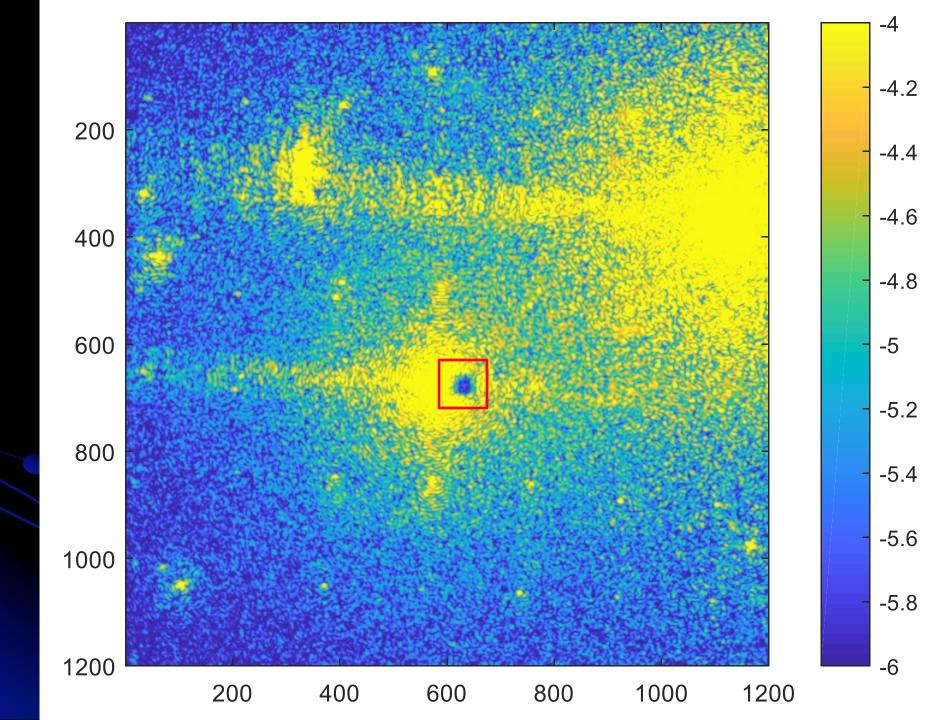
### MSWC-s in 10% broadband light (simulation)







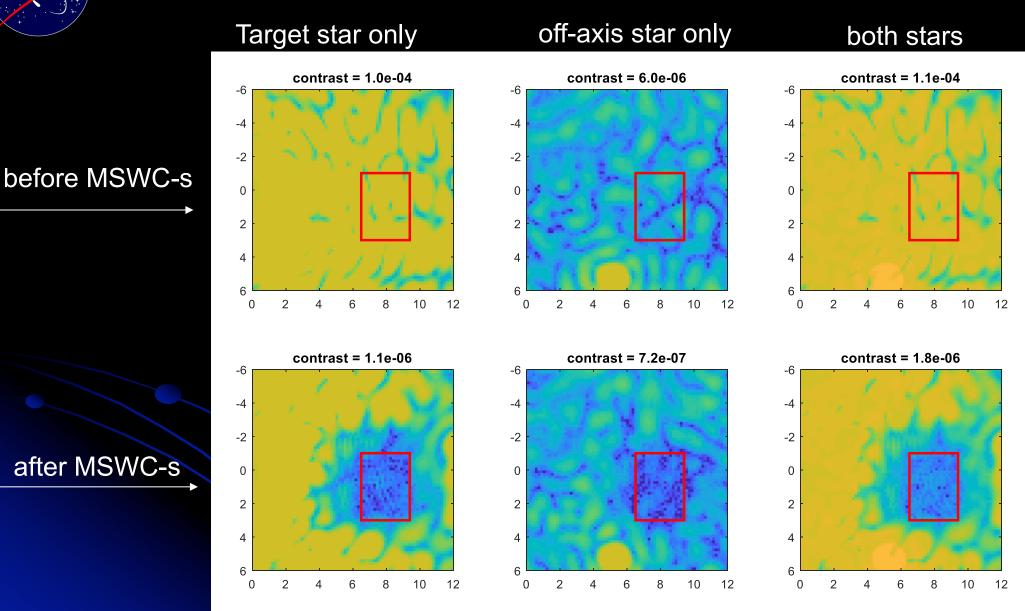






after MSWC-s

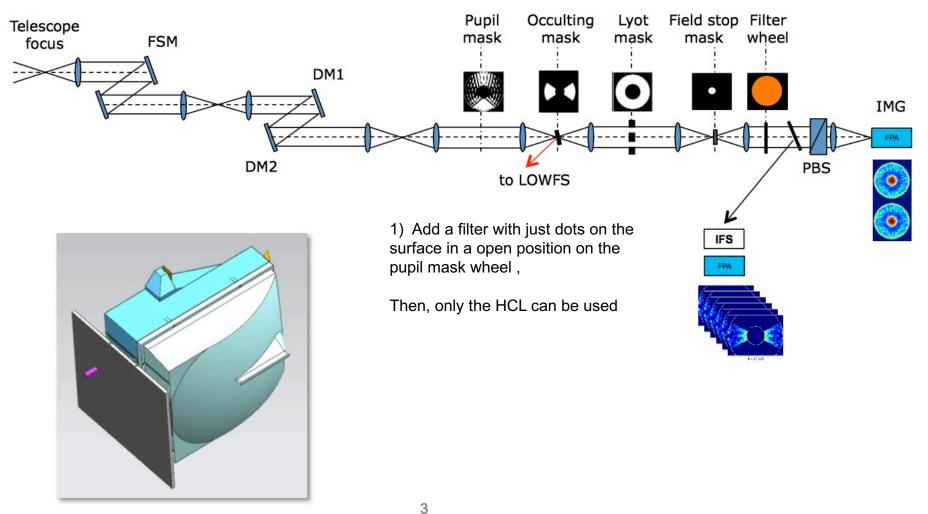
#### MSWC-s lab demonstration @ ~100 $\lambda$ /D



#### Star separation Representative of aCen w/WFIRST

Belikov et al., 2017 (MSWC-s operation by Pluzhnik)

### How to create "proxy stars" on WFIRST



WFIRST CORONAGRAPH, Kasdin et al, AAS 2015.

# Side note for WFIRST wide field camera

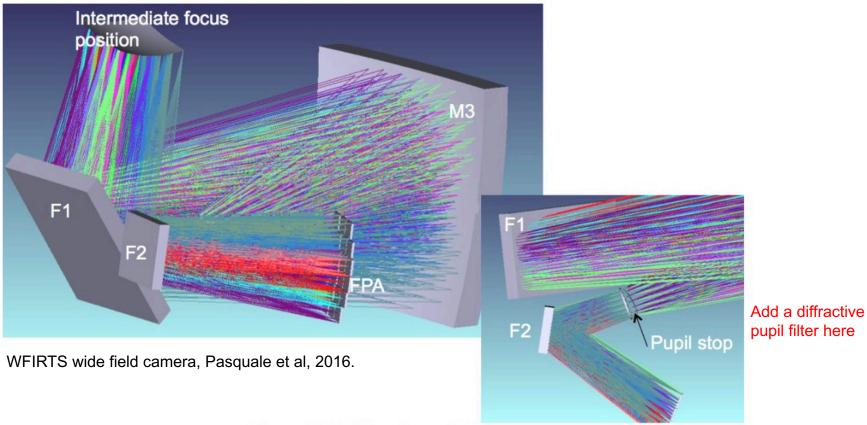


Figure 7. WFI Ray Trace Views

Adding a DP filter at the pupil stop can calibrate:

- Any distortions induced by the last mirror
- Detector motions
- Individual pixels motions were the spikes are located.

Also, for exoplanet stellar astrometric measurements, it allows to put the target star in chip gap to allow longer integration and achieve a similar brightness between the spikes and the background stars,

Eduardo Bendek




# Future work

- Recently funded TDEM (CY18 19): TRL 3 -> 4
  - 1. Simulations of MSWC with mission instrument models and real binary star geometries
  - 2. Testing of MSWC on SCExAO (Subaru Telescope)
  - 3. Testing of MSWC at ACE testbed with apertures representative of missions, as well as with a coronagraph
- HCIT vacuum testing? (TRL4 -> 5)
  - Potential collaborations with existing tests at HCIT
  - Stand-alone proposals for FY19 or late FY18.



# Conclusions

- Multi-star high contrast imaging opens up the majority of (non-M-dwarf) star systems
  - Alpha Centauri in particular
    - If aCen has a rocky planet in HZ, it may be possible to directly image it in 5-10 years (ACESat or WFIRST)
- General binary star suppression requires binary star wavefront control algorithms
  - Solution: MSWC (-0 and -s versions)
  - 3e-11 in 10% achieved in simulation
- TRL ~3 lab demonstrations
  - Super-Nyquist dark zones demonstrated at 16-300  $\lambda/D$  with a 32x32 DM
  - MSWC for (effectively) 2 light sources
    - both sub- and super-Nyquist versions



#### A Method to Enable High Contrast Imaging

#### in Multi-Star Systems PI: Ruslan Belikov / NASA ARC



#### **Description and Objectives:**

 Develop technology to directly image exoplanets in multi-star -10 systems, the most common type of (Sun-like) star system *Key Challenge/Innovation*: • Challenges: Starlight from both stars needs to be independently 10 suppressed - Star separation is usually beyond the outer working 15 angle of the deformable mirror 20 Innovations: • Using different deformable mirror (DM) modes for Milestone 2 met: different stars Starlight suppression lab demo for sub-Nyquist Using quilting pattern on DM or a grating to binary system binary star system overcome its outer working angle limitation Approach: Develop three algorithms in simulation and then perform a broadband light: lab demonstration: • SNWC: 3e-11 contrast at 100 I/D Super-Nyguist Wavefront Control (SNWC) to overcome DM outer working angle limitation  $\alpha$ Cen AB with a 35cm telescope O-th order Multi-Star Wavefront Control (MSWC-0) to suppress binary stars at sub-Nyquist separations  $\alpha$ Cen AB with HabEx – size telescope • All milestones so far met: SNWC and MSWC lab demos Combination of MSWC-0 and SNWC (MSWC-s) to suppress binary stars at super-Nyquist separations **Key Collaborators: Publications:** Sirbu, D., Thomas, S., Belikov, R., Bendek, E., ApJ (2017)
Belikov, R., Pluzhnik, E., Bendek, E., Sirbu, D., SPIE (2017)
Sirbu, D., Belikov, R., Bendek, E., Holte, E., et al., SPIE (2017)
Belikov. R., Bendek, E., Pluzhnik., E., Sirbu, D., et al., SPIE (2016).
Belikov, R., Bendek, E., Thomas, S., Males, J., Lozi, J., SPIE (2015) NASA Ames Research Center: Ruslan Belikov, Eduardo Bendek, Eugene Pluzhnik, Dan Sirbu, Chris Henze, Sandrine Thomas University of Arizona: Olivier Guyon Thomas, S., Belikov, R., Bendek, E., ApJ (2015).
 Thomas, S., J., Belikov, R., Bendek, E.A., SPIE (2015). **Development Period:** • 4/2015 - 3/2017

Milestone 3 (and 1) met: Starlight suppression lab demo for super-Nyquist

#### Accomplishments and Next Milestones:

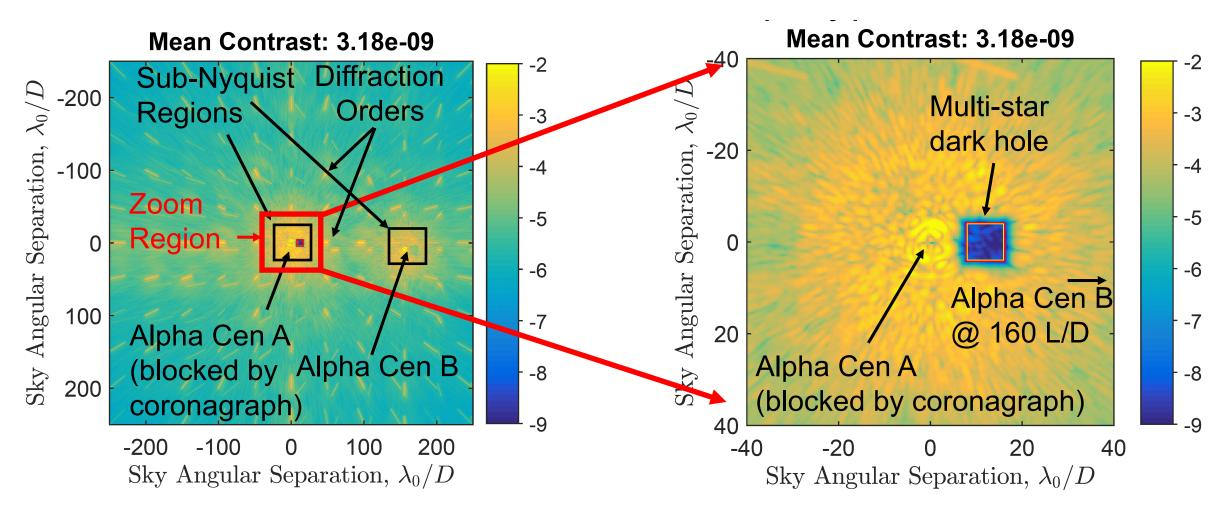
- Methods proved in computer simulations for 10%
  - MSWC-0 (with coronagraph): 8.3e-9 contrast for
  - MSWC-s (with coronagraph): 2.3e-9 contrast for
- Next: follow-on SAT / TDEM effort to raise from TRL3 to 4



### **BACKUP SLIDES**

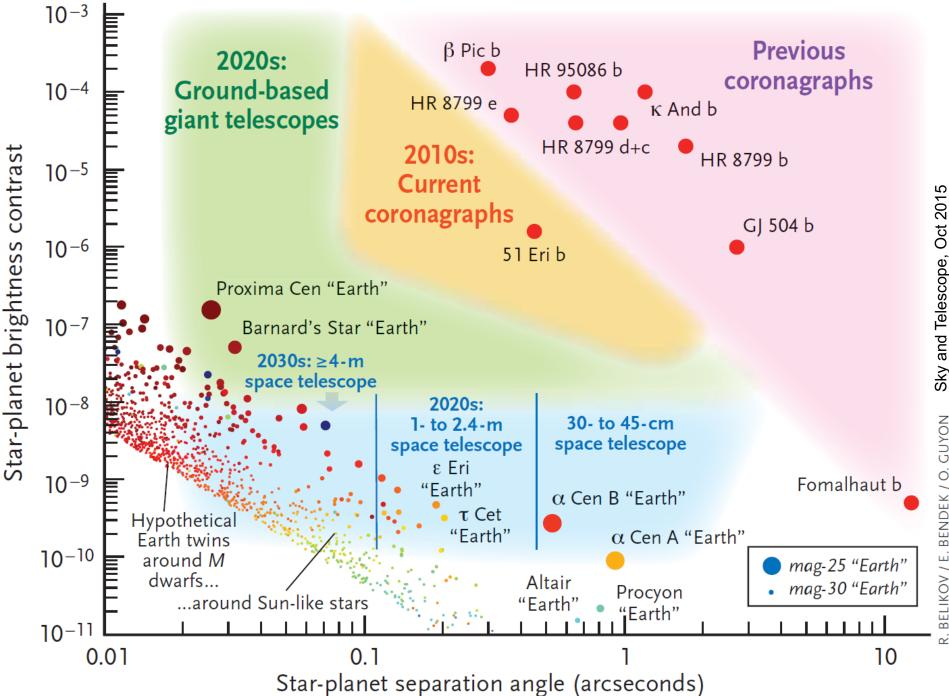
Ruslan Belikov, NASA Ames Coronagraph Laboratory

### MSWC-s in 10% broadband



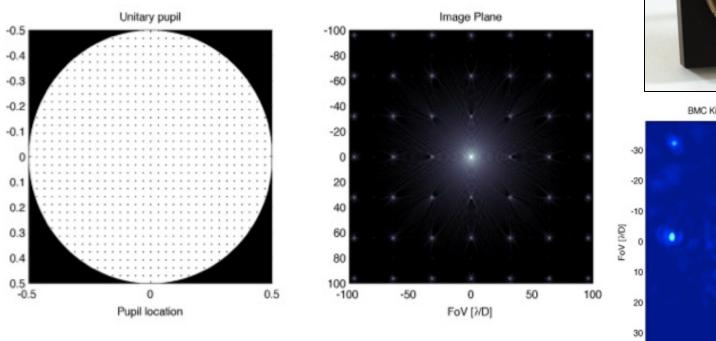
 $\rightarrow$  48x48 DM's nominal Nyquist Limit is 24  $\lambda$ /D







#### How to create PSF replica?

- We can use DM manufacturing dots
- Use a Diffractive Pupil to generate dots at an arbitrary distance.



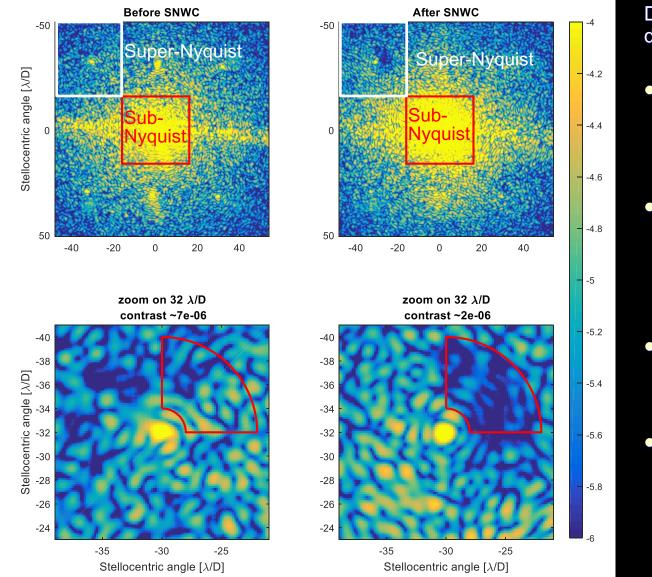


BMC Kilo DM Diffraction orders at 632nm





#### Super-Nyquist Wavefront Control Preliminary Lab Demo

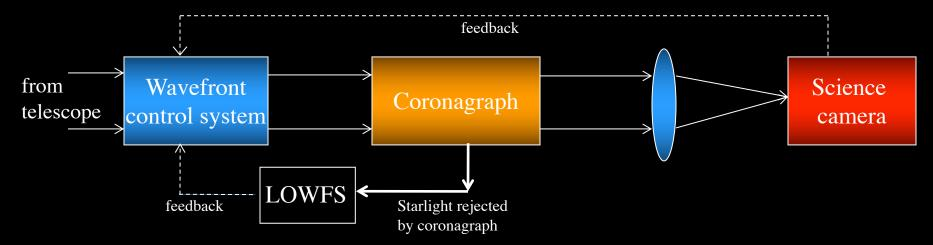


Details of this demonstration:

- In order to isolate pure WFC effects, coronagraph was not used
- For this initial demo, monochromatic light was used (655nm) rather than broadband
- DM: Boston Micromachines kilo (32x32)
- Performed at the Ames Coronagraph Experiment laboratory

SNWC Theory+simulations: Thomas, Belikov, Bendek 2015

### Fundamental challenges in high contrast imaging



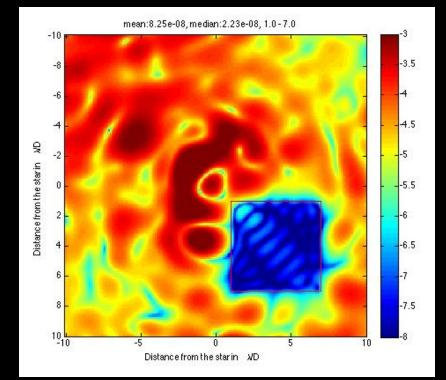
• Challenge #1: Diffraction (known a priori)

- Solution: Coronagraph / Starshade
- Coronagraph is not necessary for second star
- Challenge #2: Aberrations (random error)
  - Wavefront Control (WFC)
  - Multi-star wavefront control is necessary



# MSSNWC Simulation with a coronagraph

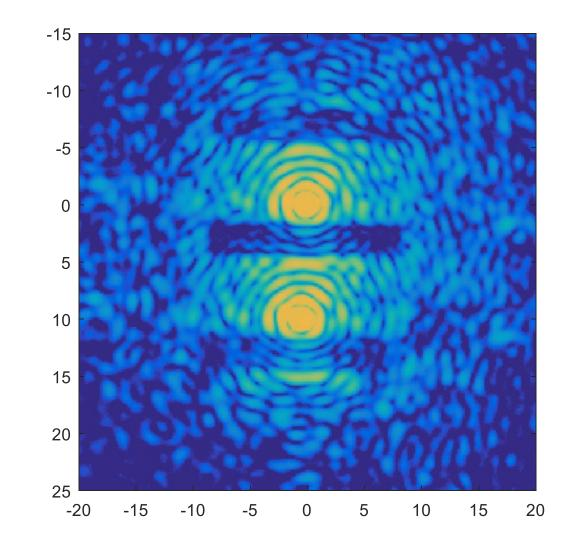
- monochromatic light
- Star separations: 25  $\lambda$ /d
- Contrast achieved: 2x10<sup>-8</sup> with a 6x6 λ/d region.
- With a 4x4 λ/d region contrast is < 10<sup>-8</sup>



Simulation by Sandrine Thomas

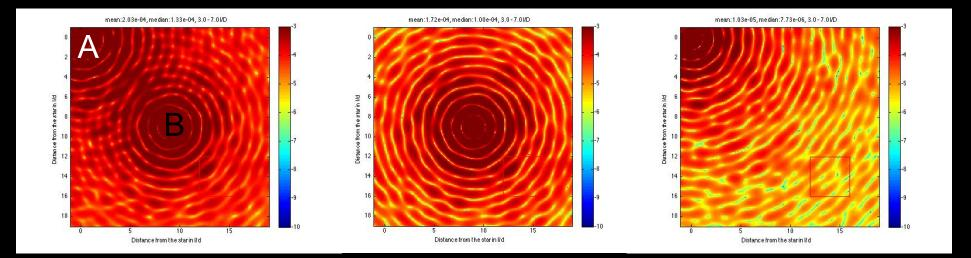


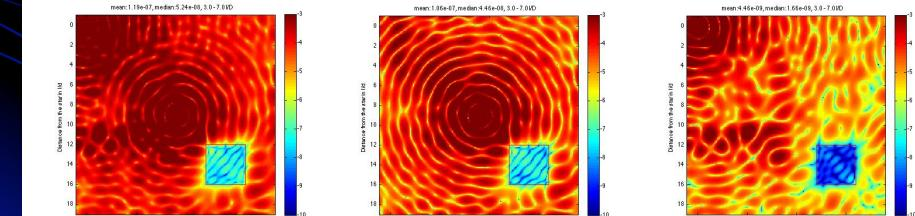
# Example of a different dark zone geometry (lab image)





#### **Multi-star wavefront correction Proof of principle simulation**





Distance from the star in I/d

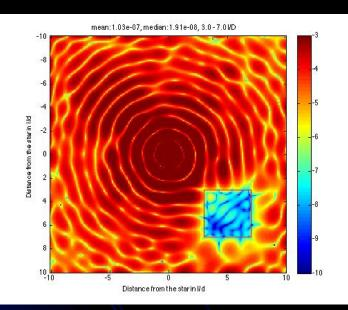
Distance from the star in I/d

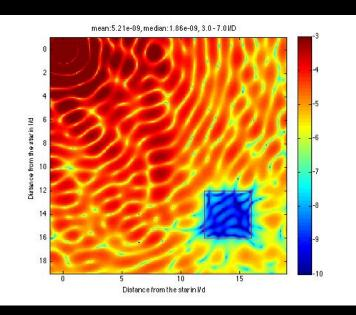
Distance from the star in I/d



### **Contrast comparison**

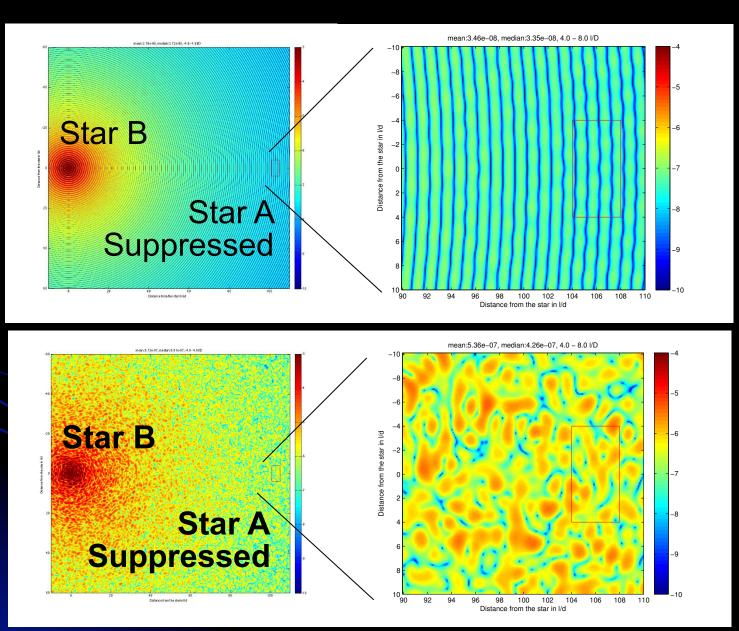
	2 star WC	On axis WC	Off axis WC
Before	1.3e-4	1e-4	7.7e-6
After	5.2e-8	4.5e-8	1.6e-9
1 star	n/a	< 1.9e-8	< 6.2e-10







#### **Diffraction vs. Aberrations at large angles**



Diffraction from the off axis star: 3.4 e-8 (median)

25 nm rms Aberrations

leakage from the off axis star: 4 e-7 (median)



### How to suppress the second star?

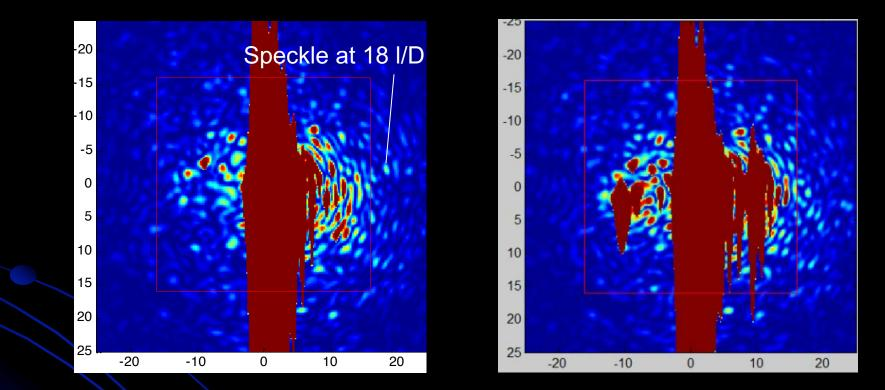


#### Challenge #2: Aberrations

- Challenge #2a: Speckle suppression beyond the Nyquist frequency of DM
- Challenge #2b: Independent speckle suppression of two (mutually incoherent) stars



#### Harmonic SNWC preliminary demo (for DMs without quilting)



NASA Ames Coronagraph Laboratory



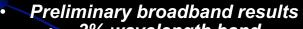
## **SNWC Broadband simulations**

#### • Simulation example: a Cen with a 1.5m telescope

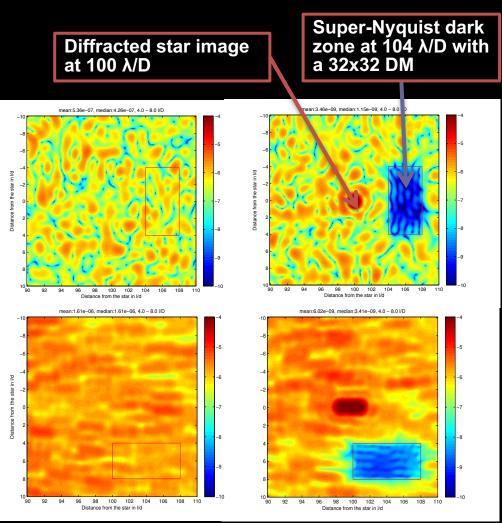
- Assume on-axis star is fully suppressed
- 10" separation with a 1.5m telescope = 100  $\lambda/D$  @ 770nm.
- Diffraction grid of 50 cycles per aperture
  Dark zone at 104 λ/d of size 4x8 λ/d region.
  The DM used has 32x32 actuators

#### Monochromatic 770 nm) results Aberrations: f<sup>2</sup>, 25nm rms at ٠

- 770nm
- Before correction: 4.26 e-7
- After correction: **1.15 e-9**
- Over a factor 100 improvement



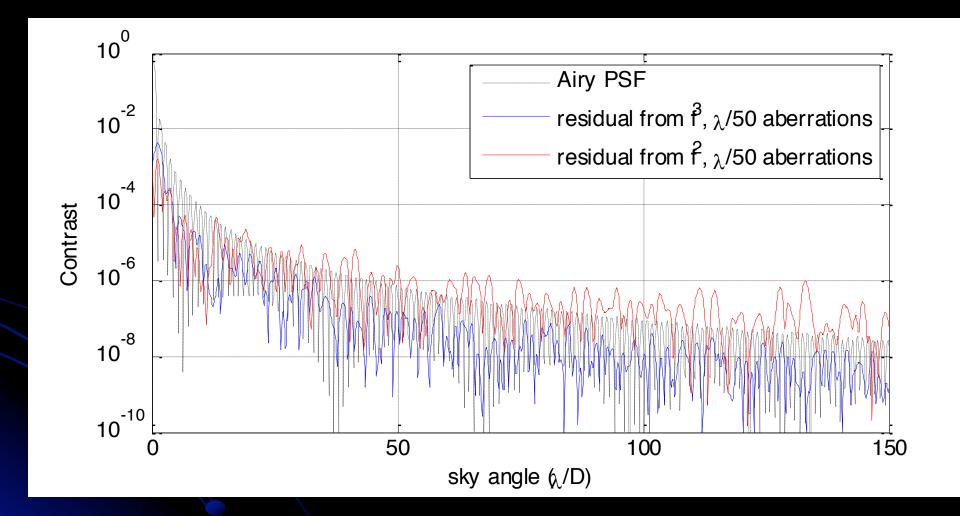
- 3% wavelength band
- Aberrations:  $f^2$ , 20nm rms at 770nm
  - Before correction: 1.61 e-6
- After correction: **3.41 e-9**
- Over a factor 100 improvement



Thomas et al. 2015



### **Diffraction and Aberrations**





# Nyquist limit of the DM: is it really a limit?

On axis light suppressed by coronagraph

Residual

region


speckles in the "uncorrectable" Super-Nyquist Sr fre (N us th fe ar

Credit: B. Macintosh

Sub-Nyquist frequency region  $(N/2^*\lambda/d) =$ usually only of the order of a few arcsec with an 8m telescope

# NASA

# Super-Nyquist WC principle



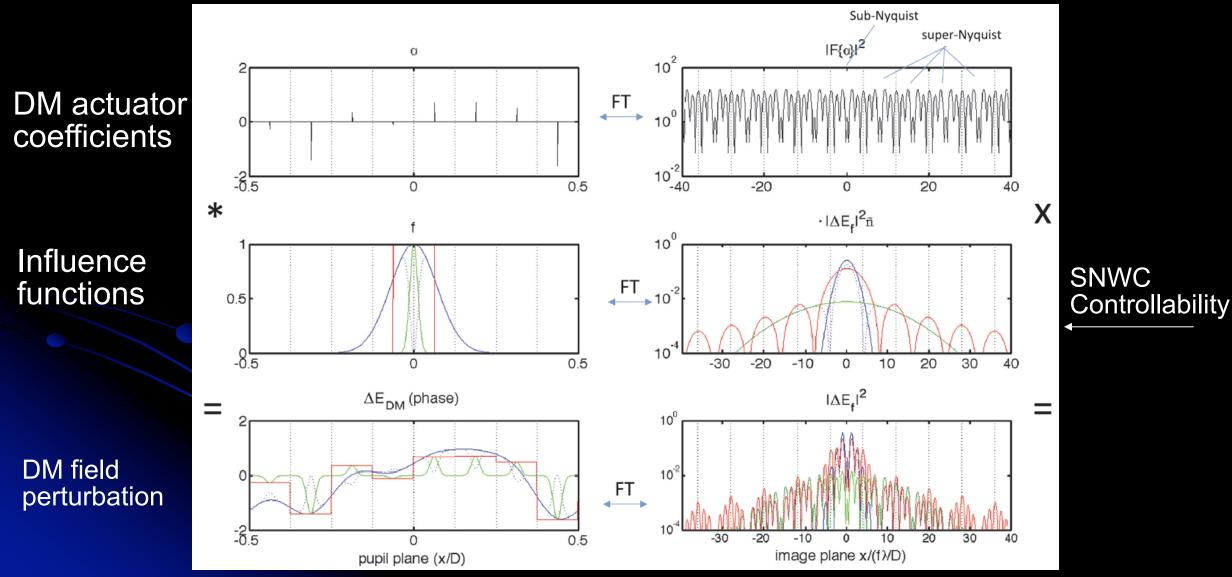
- Main idea: Diffraction orders or non-smooth influence functions enable the DM to modulate light beyond the Nyquist limit
  - Diffraction order effectively acts as a pseudo star, and almost any WF algorithm can be used to dig a dark hole (at a sub-Nyquist distance) around a diffraction order
  - Can also be understood in terms of aliasing
- If grating periodicity = DM actuator periodicity, then controllable diffraction order regions fully tile the entire focal plane (theoretically to infinity)

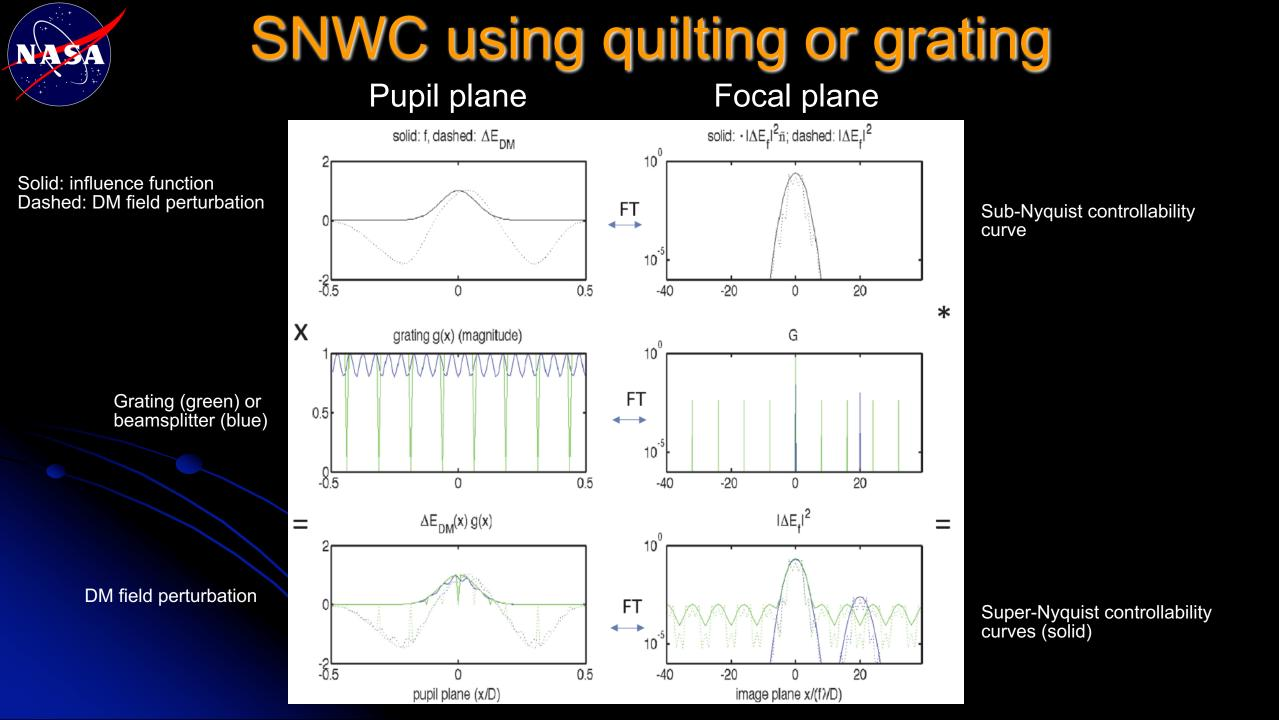


# **SNWC using influence functions**


Pupil plane


Focal plane






#### Challenge 2a solution: Super-Nyquist Wavefront Control



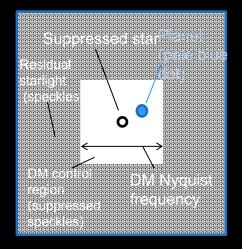


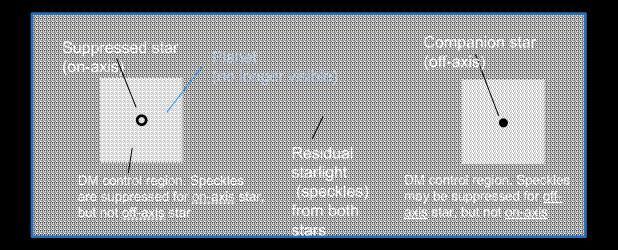


- Two approaches:
- Aliasing from diffraction orders
  - Using DM quilting or segmented DMOr a diffractive pupil
- 2<sup>nd</sup> order diffraction from nonlinearity between DM shape and Electric Field




# Putting it all together



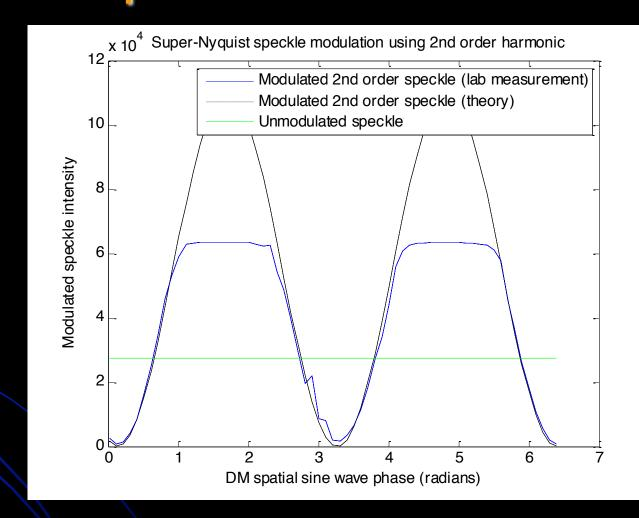


- Challenge 1: outside DM control region
  - Super-Nyquist WC
- Challenge 2: speckles from both stars are incoherent
  - Multi-star WC
- Combination:
  - MSSNWC





# Model validation of harmonic speckle modulation




Ruslan Belikov, NASA Ames Coronagraph Laboratory

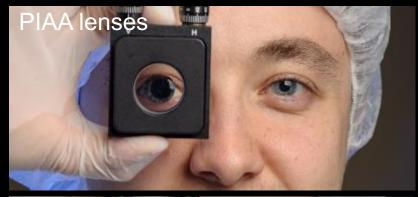


# **Testbeds and PIAA hardware**












**PIAA** mirrors



#### Deformable mirror



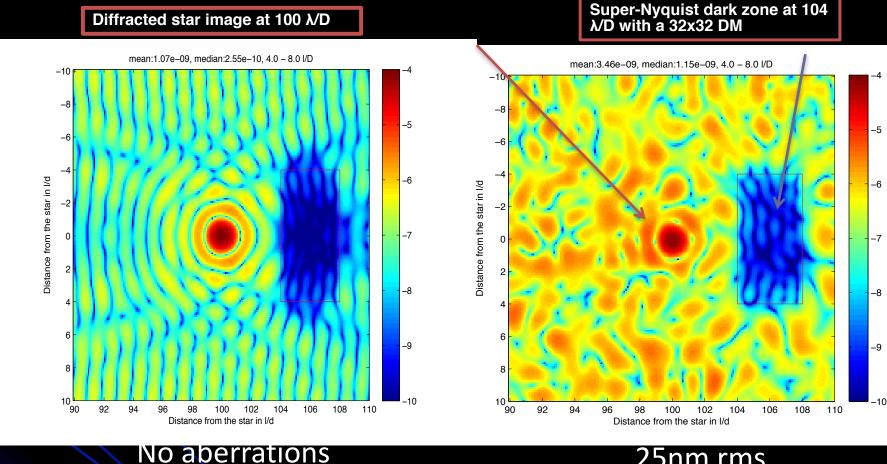
#### State of the art performance in the lab

Ruslan Belikov, NASA Ames Coronagraph Laboratory



### Super-Nyquist Wavefront Control

With a grid of 50 cycles per aperture, 100 lambda/d, 4x8 lambda/d region, monochromatic, 770 nm



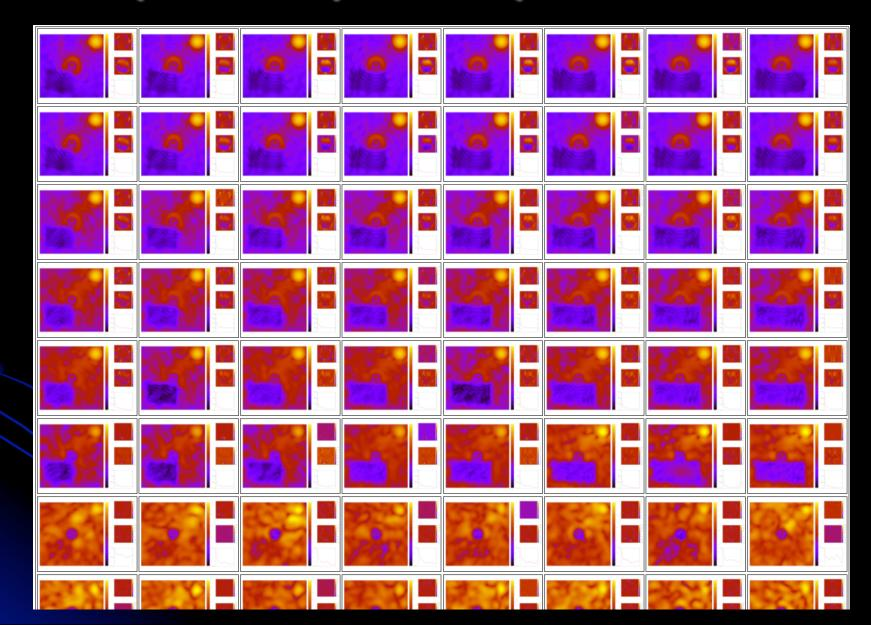
#### 25nm rms

Before correction: 3.35 e-8 After correction: 2.55 e-10 Factor 100 improvement

Before correction: 4.26 e-7 After correction: 1.15 e-9 Over a factor 100 improvement



# Supercomputer optimizations






# Ames Coronagraph Experiment (ACE) Laboratory

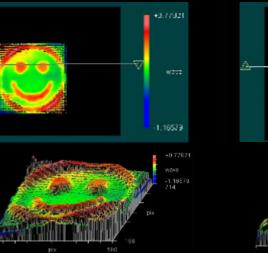


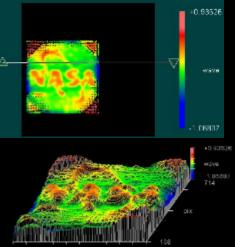
Thermally stabilized testbed



#### BMC DM: 32 x 32 actuators





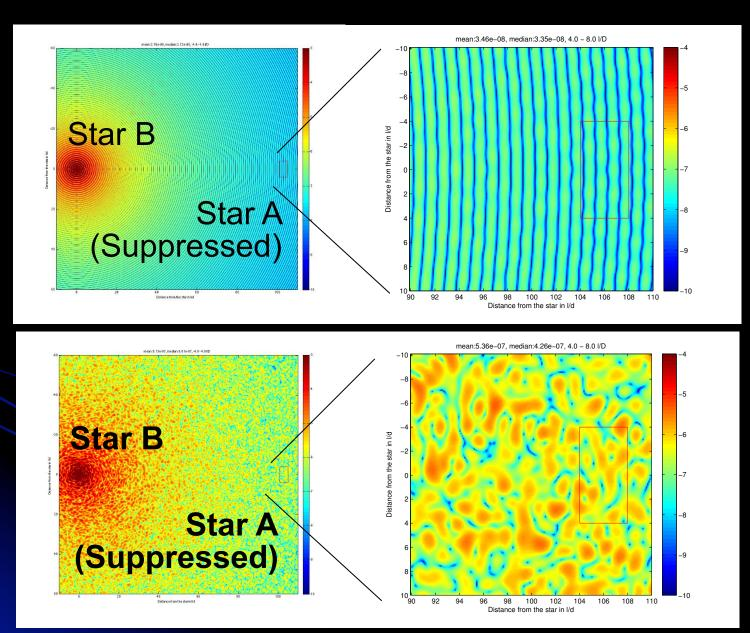


(see Bendek et al. 9909-299 for a new compact DM driver)

#### Ruslan Belikov, NASA Ames Coronagraph Laboratory



### What if star separation is beyond DM control region?



Diffraction from the off axis star: 3.4 e-8 (median)

25 nm rms Aberrations

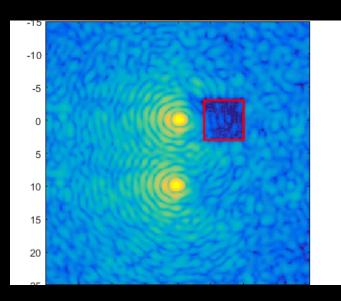
leakage from the off axis star: 4 e-7 (median)

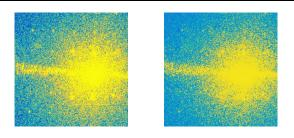


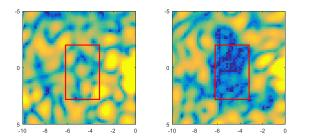
# Conclusions

- Multi-star high contrast imaging opens up the majority of (non-M-dwarf) star systems
  - Alpha Centauri in particular
- Main challenge seems to be in wavefront control algorithms
  - Existing mission designs may already be capable of some multi-star high contrast imaging
- Milestones met on budget and on schedule
  - Lab demo of MSWC
  - Lab demo of SNWC

Ruslan Belikov, NASA Ames Coronagraph Laboratory



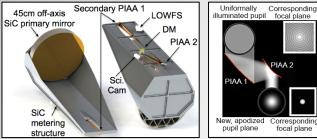





# **Instrument Building blocks**




#### 45 cm off-axis telescope with an **embedded** PIAA -> $10^{-5}(1.6 - 10\lambda/D)$

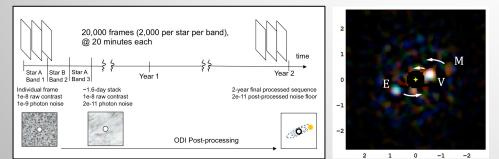


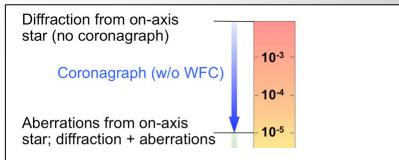


#### WFC (Multi-Star Wave Front Control) -> 10<sup>-8</sup>



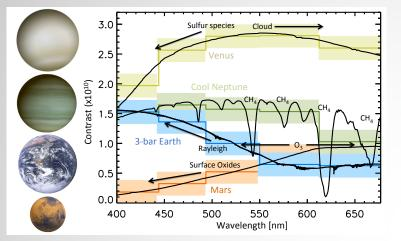
#### Continuous observation ODI -> 10<sup>-11</sup>



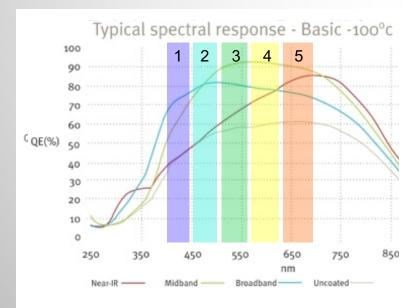


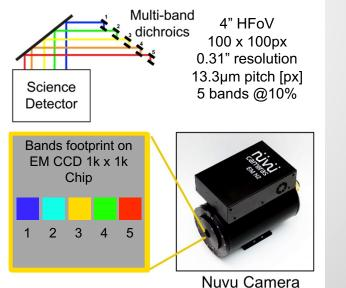
# **Multi-Spectral Imager**





- Wavelength: **400 nm to 700 nm** (Contains 40% aCen A flux)
- Five channels of 10% bandwidth each.
- SW (400nm): Blue rayleigh scattering indicates earth-like atmosphere. (Const. coatings and QE)
- LW (700): CH<sub>4</sub> absorption bands. Limited by QE and WFC bandwidth.



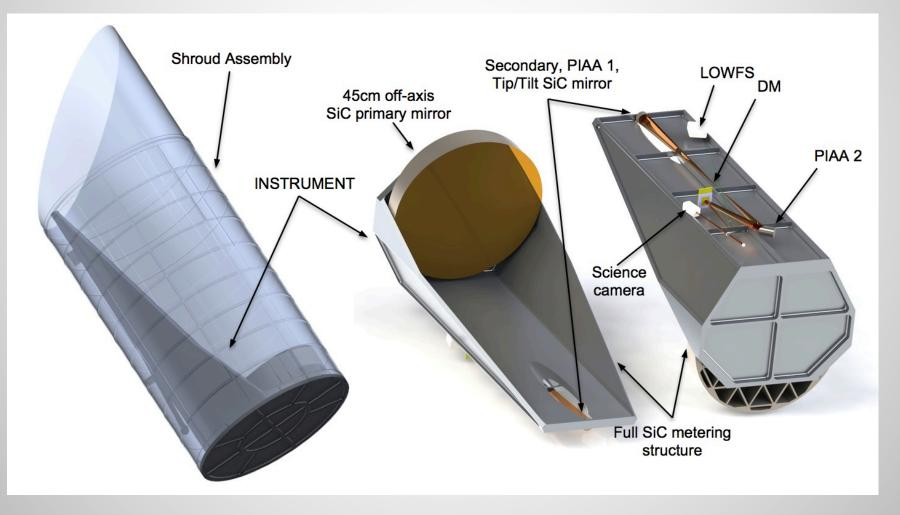


- E2v EMCCD 201-20 almost zero RON
- Short 10s exposure time to avoid cosmic rays

### **Telescope Hardware**

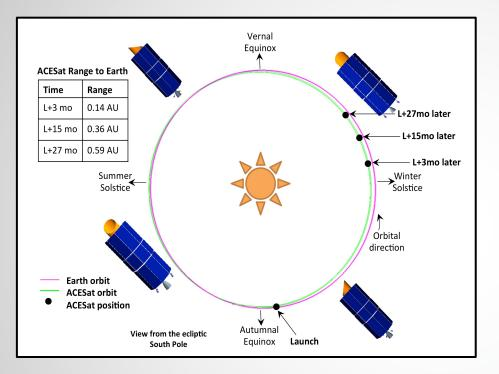


- Full SiC 45cm, Off-axis telescope, L/25 max end-to-end WFE (Total 45Kg mass)
- Active thermal control to maintain 10°C operation with 0.1°C PV stability
- 0.5mas RMS stability LOWFS (Demonstrated for CAT III EXCEDE Lockheed Martin)



### **Mission operations**

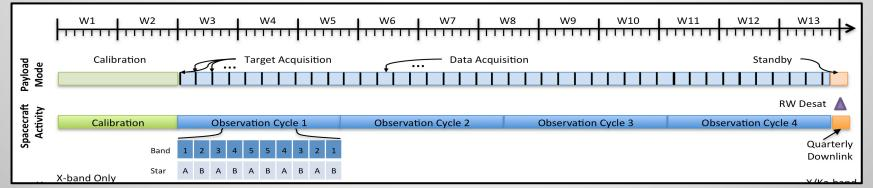




High stability pointing spacecraft Unperturbed observation per quarter, 1.6 days/band/star

**Quarterly operations:** 

- **DSN Downlink** and reaction wheels desaturation and quarter end.
- 90° Roll to keep sunshield in position
- Calibration per quarter (Speckle MSWC, LOWFS).





# **SNWC Main design constraints**

- Location: a diffraction order is required within a sub-Nyquist distance of desired dark hole
  - This is guaranteed if grating periodicity = DM pitch
- Energy conservation: total speckle energy to be suppressed < total energy of active diffraction order. For example, 32x32 DM and a 1e-3 diffraction order:
  - Up to 10<sup>-4</sup> speckles in a 3 x 3 I/D region
  - Up to 10<sup>-6</sup> speckles in a 32 x 16 I/D region
- Conservation of degrees of freedom: SNWC allows shifting the sub-Nyquist dark zone beyond the Nyquist limit, but does not allow enlarging it
   Multiple dark zones can be stitched to achieve a larger dark zone
- Blind spots at locations of the diffraction orders
  - Telescope can be rotated to move them away